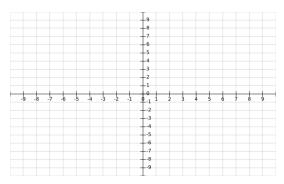


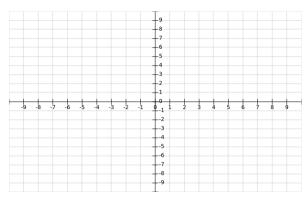
Graphing Linear Equations Using T-Table Practice Problems

Graphing the Linear Equations by Using a T-Table:

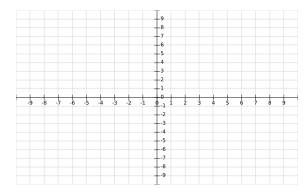
1)
$$y = -5x + 2$$



2)
$$y = 2x + 2$$

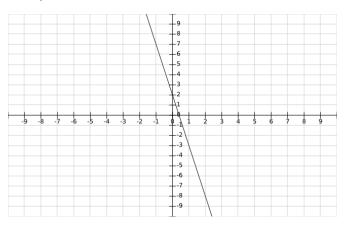


3)
$$y = \frac{2}{3}x - 4$$

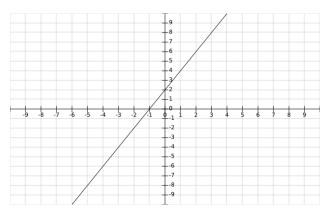


Solutions:

1)



2)



3)

