

Memorandum from President Murdaugh

The District Board of Trustees of Tallahassee Community College 444 Appleyard Drive Tallahassee, FL 32304

The following meeting Agenda and items requiring approval by the District Board of Trustees is provided for your use at the Monday, April 19, 2021 Board Meeting.

The meeting will be held in the Student Union Ballroom on our Main Campus at 444 Appleyard Drive, Tallahassee, Florida. The public may also register to attend virtually at <a href="https://www.tcc.fl.edu/bot-meeting/2021/apr/">https://www.tcc.fl.edu/bot-meeting/2021/apr/</a>

Should you have any questions, please contact me.

Sincerely,

Jim Murdaugh, Ph.D.

President

# Agenda District Board of Trustees Tallahassee Community College 444 Appleyard Drive Tallahassee, FL 32308 Monday, April 19, 2021 Business Meeting & Workshop – 2:30 PM

#### **CALL TO ORDER**

- i. Moment of Silence
- ii. Pledge of Allegiance

#### **COMMENTS**

- i. Board Chair
- ii. Board Members
- iii. President

#### **APPROVAL OF MINUTES**

1. March 22, 2021 Meeting

Request Board approve minutes as presented.

#### **INFORMATION AND NEWS ITEMS**

**UNFINISHED BUSINESS** 

**PRESENTATIONS** 

#### **NEW BUSINESS**

#### Approval of Consent Agenda

The consent agenda format is an organization process for meetings that allow the governing board to focus their time and attention on action items that require more elaboration, information, and/or discussion. The intent of the consent agenda is to support efficiency and effectiveness of the meeting.

If a trustee has a question or plans to cast a negative vote regarding a specific recommendation, then the trustee/trustees need to acknowledge their intention to the Chair. This action item will be considered in the regular order of business as an individual action item.

Those action items that the trustees plan to approve without further question or discussion will remain on the consent agenda. Upon the final determination of the consent agenda, a motion, second to the motion, and unanimous approval of the Board of Trustees is needed to approve the action items. Upon approval of the consent agenda, the Board of Trustees will proceed with the remainder of the agenda.

- 2. Human Resources Report
  - Approve the report as presented.
- 3. Attorney Invoice Bryant Miller Olive, P.A. (February 2021)

Authorize payment of invoice as presented.

4. Sponsored Programs – ProviderAuthorize funding for the awards and contracts as presented.

#### **TCC Foundation**

5. TCC Foundation UpdateNone required. Report provided for information only.

#### **Administrative Services**

- Construction Status ReportPresented as an information item only.
- <u>7.</u> Fund Analysis MarchFor information only, no Board action required.
- 8. 2020-2021 Equity Report UpdateApprove the 2020-2021 Equity Report as presented.

PUBLIC COMMENT
WORKSHOP
PRESIDENT'S REPORT
NEXT MEETING DATE

May 17, 2021 Location: **Main Campus** 

**ADJOURNMENT** 

# Minutes District Board of Trustees Tallahassee Community College 444 Appleyard Drive Tallahassee, FL 32304 March 22, 2021 Business Meeting – 2:30 PM

The March 2021 District Board of Trustees meeting was called to order by Chair Messersmith at approximately 2:30 p.m.

Members Present: Chair Messersmith, Trustees Callaway, Grant, Kilpatrick, Lamb and Pople

**Absent:** Trustee Moore **Via phone/Zoom:** None

**Others Present:** President Murdaugh, Candice Grause, Lenda Kling, Rob Hall, Don Herr, Kim Moore, Craig Knox, Kalynda Holton, Heather Mitchell, Nyla Davis, Alice Maxwell, Calandra Stringer, Anthony Jones, Sheri Rowland, Lei Wang, Gerald Jones, Donmetrie Clark, Gregory Williams, Trevoris McDaniel and Bobby Jones

**Via Zoom:** Bret Ingerman, Angela Long, Lauren Schoenberger, Byron Dobson, Brittany McCraw, Chip Singletary, Martin Balinsky, Amy Bradbury, Rick Jenks and Mike Robeck

#### **COMMENTS**

- **i.** Board Chair Messersmith asked everyone to stand for a moment of silence and the pledge of allegiance. He shared the Forensics Team won numerous awards this year at the state championship and the Nursing School Almanac changed our rating to Number 5 in Florida.
- **ii.** Board Members Trustee Grant said we were ranked Number 1 by Intelligent.com for our Associates programs. Trustee Kilpatrick stated the accolades that keep coming in during this trying time are amazing, thanking everyone. Trustee Callaway noticed how fresh and green everything looks on campus. Trustees Lamb and Pople concurred with everyone's comments.
- **iii.** President Murdaugh recognized the 70<sup>th</sup> anniversary of Municode. He reviewed how previous CARES and CRRSA Act funds could be used and shared information on the upcoming American Rescue Plan (ARP) funds, which now allows inclusion of non-credit programs.

#### **APPROVAL OF MINUTES**

1. February 15, 2020 Meeting

Request Board approve minutes as presented.

MOTION: Trustee Pople SECOND: Trustee Kilpatrick

Motion passed unanimously.

#### INFORMATION AND NEWS ITEMS

Director Maxwell introduced media clips for the truck driving program, Cleaver and Cork event, Pathfinders program for veterans, the food pantry, etc.

#### **UNFINISHED BUSINESS**

None

#### **PRESENTATIONS**

None

#### **NEW BUSINESS**

#### Approval of Consent Agenda

Human Resources Report
 Approve the report as presented.

March 22, 2021 Page **1** of **3** 

Architect Invoices

Authorize payment of architectural invoice as presented.

4. Sponsored Programs – Provider

Authorize funding for the awards and contracts as presented.

5. Sponsored Programs – Fiscal Agent

Authorize funding for the awards and contracts as presented.

6. Attorney Invoice - January

Authorize payment of invoices as presented.

MOTION: Trustee Lamb SECOND: Trustee Callaway

Motion passed unanimously.

#### TCC Foundation

7. TCC Foundation Update

VP Mitchell shared we are still tracking ahead of last year, including the net total assets. She stated all Cleaver and Cork events sold out this year, thanking Director Herr and Lt. Rabon for their support. She shared the Chef donated a private dinner for auction, which went for twenty-five thousand dollars (\$25,000).

None required. Report provided for information only.

#### Administrative Services

8. Construction Status Report
Presented as an information item only.

9. Fund Analysis – February
For information only, no Board action required.

#### **PUBLIC COMMENT**

None

#### **WORKSHOP**

TCC Cares

Reflect, Reset and Reimagine

VP Moore stated during the pandemic we have focused on five (5) critical areas – health and safety protocols, operations, academic continuity, stakeholder engagement and student success and support. She highlighted numerous safety protocols in our phased approach, partnerships for employee COVID-19 testing and vaccinations, a dashboard for COVID information with a weekly report of reported cases, etc.

She shared for our students we embedded services into virtual classes, provided laptops and hotspots, funds for student housing costs, rapid credentialing training, the Jump Start program, the TCC2Work "Be Essential" campaign, the Support our Students campaign, increased success rates, among other things.

VP Moore stated going forward we will listen to our students, look at student outcomes and make sure that we keep an eye on how the vaccine process is proceeding. She indicated we will install air sterilizers and purifiers in all campus restrooms, update HVAC, add ionization to our healthcare sites, provide more scholarships than previous year, allocate funds for mental health, begin opening services on campus, etc.

Chair Messersmith said he believes TCC will be at the top when everyone evaluates what has been done here during the pandemic. He confirmed workforce programs would be included in the new funding, asking about the truck driving program. President Murdaugh shared he just approved the purchase of another semi-tractor and we have issued one thousand two hundred (1,200) industry certifications for inmates. He said we will take the lessons we have learned to be our next best self.

March 22, 2021 Page 2 of 3

#### PRESIDENT'S REPORT

President Murdaugh reminded everyone of the President's Leadership Institute lunch and reception Wednesday and the Aspen Institute virtual watch party with reception on May 18<sup>th</sup> in Turner Auditorium.

NEXT MEETING DAT April 19, 2021	ΓΕ Location: Main Campu	s
ADJOURNMENT Meeting adjourned at a	pproximately 3:30 p.m.	
Minutes approved at th	e regular meeting of the	District Board of Trustees on April 19, 2021.
Frank Messersmith		Jim Murdaugh, Ph.D. President

March 22, 2021 Page **3** of **3** 



#### MEMORANDUM

**TO:** Jim Murdaugh, Ph.D.

President

**FROM:** Barbara Wills, Ph.D.

Vice President for Administrative Services and Chief Business Officer

**SUBJECT**: Human Resources Report

#### **Item Description**

This item requests Board approval for personnel actions.

#### Overview and Background

Pursuant to College Policy 04-06 and 04-17, the College brings forth a request to approve appointments, separations and outside employment.

#### Past Actions by the Board

Personnel actions are taken to the District Board of Trustees monthly. The Board has not addressed this item previously.

#### **Funding/Financial Implications**

This item is funded by the 2020-2021 Operating Budget.

#### **Recommended Action**

Approve the report as presented.

Original Appointments - Executive, Administrative, Managerial & Professional

Name	Department	Effective Date	
None to Report			

Original Appointments - Classified Staff

Name	Position	Department	Effective Date	
Fabiola Garcia	Center Manager, Gadsden	Workforce Development	March 1, 2021	
Robin Colson	Program Coordinator, Online Training	Workforce Development	March 15, 2021	
Eric West	Student Support Specialist	Admissions and Records	March 24, 2021	

Original Appointments - Faculty

Name	Position	Department	Effective Date	L
			*	4
None to Penort				
None to Report				

Original Appointments - Contracts & Grants

3				
Name	Position	Department	Effective Date	
Kathryn Corder	English Language Arts Content Specialist	DOE Test Development Center	March 1, 2021	
Marilyn Fairley	Career Development Specialist	Compass 100 DOC Central FL Center	March 1, 2021	
Maria Jordan	Career Development Specialist	Compass 100 DOC Jackson C.I.	March 1, 2021	
Brooke Kurzen	Career Development Specialist	Compass 100 DOC Sago Palm C.I.	March 8, 2021	
Marilyn Reed	Career Development Specialist	Compass 100 DOC Avon Park C.I.	March 15, 2021	

Re-Appointments (All Employees)

Name	Position	Department	Effective Date	Prior Position
Pamela Johnston	Dean, Career and Academic Planning	Student Affairs	April 1, 2021	Director of Student Services
			•	

**Drop Retiree Participants (All Employees)** 

Name	Position	Department	Enrollment Date	End Period
Margaret Thompson	Institutional Research & Planning, Director	Institutional Effectiveness	April 1, 2021	March 31, 2026

Separations (All Employees)

······································					
Name	Position	Department	Effective Date	Separation Type	
Courtney Kelly	Facilities Office Manager	FPSI	February 26, 2021	Resigned	
Saeed Torof	Computer Systems Analyst	Information Technology	February 28, 2021	Retired	
Alada De Nobrega	Call Center Representative	Call Center	March 2, 2021	Resigned	
Ronterrious Smith	Custodial Worker	Custodial	March 5, 2021	Dismissed	
Travis Jordan	CTE Outreach & Recruitment, Director	Workforce Development	March 15, 2021	Resigned	
Maranda Lee	Career and Academic Advisor	Student Advising	March 23, 2021	Dismissed	
Craig Nordskog	Career Development Specialist	Grant	March 26, 2021	Resigned	
Debbie Smith	Information Technology Support Specialist II	Information Technology	March 26, 2021	Retired	
Diane Staubitz	Supervisor Landscape Services	Facilities Operations	March 26, 2021	Dismissed	

Outside Employment Requests (All Employees)

Name	Position	Department	Employer	Position
Heather Hamlin	Program Director	Healthcare Professions	Marianna Smile Labs	Owner
Traci Wright	Career Development Specialist	Grant	Covenant Cleaning	Cleaner

Seeking to Hold Political Office Requests (All Employees)

Name	Position	Department	Office	Position	
None to Report					
	<b>.</b>	<b></b>	*		



#### MEMORANDUM

**TO:** Jim Murdaugh, Ph.D.

President

**FROM:** Barbara Wills, Ph.D.

Vice President for Administrative Services and Chief Business Officer

**SUBJECT**: Attorney Invoice – Bryant Miller Olive, P.A. (February 2021)

#### **Item Description**

Request for approval to pay invoice from Bryant Miller Olive, P.A. for legal services provided related to the collective bargaining process.

#### Overview and Background

The College engaged Bryant Miller Olive, P.A. for representation during the collective bargaining process.

#### Past Actions by the Board

The Board of Trustees approved the agreement for these services at the September 19, 2016 Board meeting.

#### **Funding/Financial Implications**

Funding is budgeted in Fund 1, the Current Unrestricted Fund. The current amount due is \$4175.00 for February 2021.

#### **Recommended Action**

Authorize payment of invoice as presented.



Tallahassee Community College Barbara K. Wills, Chief Business Officer, Vice President for Administrative Services 444 Appleyard Drive Tallahassee, Florida 32304 Invoice Date: March 5, 2021 Invoice No. 74451 Client No. 25480.006

For professional services rendered in connection with Tallahassee Community College - Labor and Employment - UFF Bargaining

#### Purchase Order No. PO-012617

#### Statement of Legal Services

		Hours	
02/01/2021 JCC	Review legislative proposals / retirement	0.50	
02/10/2021 JCC	Review documents / UFF	0.60	
02/10/2021 JCC	Conference call with client (President Murdaugh, C. Grause) / UFF bargaining	0.70	
02/10/2021 DMH	Conference with client / bargaining	0.60	No Charge
02/17/2021 JCC	Review correspondence / compensation	0.30	
02/17/2021 JCC	Review UFF agreement	0.40	
02/18/2021 JCC	Analyze compensation issues	1.20	
02/19/2021 JCC	Analyze impact bargaining issues	0.90	
02/22/2021 JCC	Review draft language	0.80	
02/22/2021 JCC	Preparation for team meeting	0.90	
02/22/2021 DMH	Review proposals and draft email	0.60	
02/22/2021 DMH	Attend Zoom conference / bargaining	0.70	
02/23/2021 JCC	Review correspondence / wages	0.80	
02/23/2021 JCC	Evaluate compensation issues	0.80	
02/24/2021 JCC	Review and analyze, draft compensation language	1.80	
02/24/2021 JCC	Review UFF proposals	1.00	
02/24/2021 DMH	Analyze and review proposals	1.30	
02/25/2021 JCC	Conference with client (J. Murdaugh, C. Grause, Bargaining Team) / negotiations	1.00	
02/25/2021 JCC	Review revised College proposals	0.60	

Tallahassee Commu	nity College			Invoice Date: Invoice No. Client No.	M	74451 25480.006
02/25/2021 DMH	Review Union proposals				0.40	
02/25/2021 DMH	Attend conference with client about	t bargai	ning		1.00	No Charge
02/26/2021 JCC	Conference call with client (C. Graunegotiations	ıse, barş	gaining tea	m) /	0.50	
02/26/2021 JCC	Attend negotiations				0.40	
02/26/2021 JCC	Review correspondence / healthcare	e faculty	у		0.20	
02/26/2021 DMH	Attend Zoom conference with client	t (x2)			0.90	No Charge
02/26/2021 DMH	Attend Zoom bargaining				0.30	
	<b>Current Services</b>			_	16.70	\$4,175.00
	Recapitulat	tion				
Tim	<u>ekeeper</u> <u>H</u>	<u>Iours</u>	<u>Rate</u>	<u>Total</u>		
Jam	es C. Crosland	13.40	\$250.00	\$3,350.00		
Der	ise M. Heekin	3.30	\$250.00	\$825.00		
	Total Current Work					\$4,175.00
	Previous Balance Due					\$1,350.00
	Balance Due					\$5,525.00

Please Reference Client Number On Checks And Wire Transfers

Mail Checks to: 1545 Raymond Diehl Road, Suite 300 Tallahassee, FL 32308 850-222-8611 FEIN 59-1315801

Send wire transfers to Capital City Bank, ABA #063100688 for credit to Bryant Miller Olive, Account #2132834901 Thank you for your business



#### MEMORANDUM

**TO:** Jim Murdaugh, Ph.D.

President

**FROM:** Barbara Wills, Ph.D.

Vice President for Administrative Services and Chief Business Officer

**SUBJECT**: Sponsored Programs – Provider

#### **Item Description**

This item requests that the Board approve the receipt of funding for the listed projects.

#### **Overview and Background**

The following are recommended for approval.

#### I. Receipt, Amendment, Extension of Resources

<u>Florida Department of Education – Test Development Center - Amendment 1</u> This amendment reallocates funds for additional Content Specialist. The award amount remains the same.

Office of the Florida Attorney General – Victims of Crime Act (VOCA) Grant - Amendment 1 This amendment increases funding by \$18,918. This was an automatic increase based on additional allocation. A budget amendment to allocate the funds will be completed in the future. The new award total is \$70,747 with an indirect cost rate of 0%.

<u>Florida Department of Education - Rapid Credentialing - Amendment 3 & 4</u>
This amendment is to reallocate funds for the purchase of computers. The award amount remains the same.

Florida Department of Education - Strengthening Career and Technical Education for the 21<sup>st</sup> Century Act CTE, Entrepreneurship Education & Training (EET) - Amendments 1 & 2 This amendment reallocates funds for material and supplies, and other services. The award amount remains the same. No-cost extension has been awarded through 8/31/21.

## <u>Florida Department of Education – English Literacy/Civics Education for Gadsden County - Amendment 1</u>

This amendment is for a no-cost extension through 8/31/21. The award amount remains the same

## <u>Florida Department of Education – English Literacy/Civics Education for Leon County - Amendment 1</u>

This amendment is for a no-cost extension through 8/31/21. The award amount remains the same

## <u>Florida Department of Education – Adult Education and Family Literacy, Adult General</u> Education for Wakulla County - Amendment 1

This amendment is for a no-cost extension through 8/31/21. The award amount remains the same.

## <u>Florida Department of Education – Adult Education and Family Literacy, Adult General Education for Gadsden County - Amendment 1</u>

This amendment is for a no-cost extension through 8/31/21. The award amount remains the same.

#### <u>Florida Department of Education – Carl D. Perkins Postsecondary Vocational Education</u> <u>Program - Amendment 2 & 3</u>

This amendment is to request the roll over funds of \$20,235 to be add to the current award with no indirect cost. Reallocated budget for student certification exams, materials and supplies and equipment. No-cost extension through 8/31/21. The total amount of this award is \$349,751.

## <u>Florida Department of Education - 2020-2025 Support for Implementation and Maintenance of Charter Schools Federal (Administrative)</u>

This award provides support to the Florida Department of Education by facilitating the contractual and professional services for the Department aimed at enhancing the leadership at new charter schools and at charter school authorizers throughout Florida, among other activities. The award is for \$123,058 with an indirect cost rate of 8%. The funding period is from 1/15/21 through 9/30/25.

## Florida Department of Education - 2020-2025 Support for Implementation and Maintenance of Charter Schools Federal (Technical Assistance)

This award provides technical support to the Florida Department of Education by facilitating the contractual and professional services for the Department aimed at enhancing the leadership at new charter schools and at charter school authorizers throughout Florida, among other activities. The award is for \$797,621 with a modified total indirect cost rate of 8%. The funding period is from 1/15/21 through 9/30/25.

Florida Department of Education - Pathways to Career Opportunities Phase 3
This award provides electrical pre-apprenticeship program at Gadsden Re-Entry Center (GRE) with a partnership with the West Coast Chapter of Independent Electrical Contractors (IEC) that aligns with 750 clock hour DOE Electrical Career Certificate Program offered by TCC at GRE. The award amount is \$114,386 with an indirect cost rate of 0%. The funding period is from 1/4/21 through 6/30/2021.

## <u>Achieving the Dream - Strengthening Students' Education to Employment Journey through</u> Regional Professional Learning Communities.

This award provides funding to convene partners from K-12, community college, and workforce to create/align locally relevant academic/career pathways. The award amount is \$20,000 with an indirect cost rate of 0%. The funding period is 1/25/21 through 7/31/2022.

#### <u>City of Tallahassee - CHSP - ASPIRE Capital Region 20-21 Accelerating Student</u> Performance Into Realms of Excellence (ASPIRE)

This award provides support for the collective impact approach to leverage and align stakeholders to improve educational access and equity. The award amount is \$20,000 with an indirect cost rate of 0%. The funding period is from 10/1/20 through 9/30/21.

#### <u>City of Tallahassee – CHSP – Take Stock in Children</u>

This award provides additional support the Take Stock in Children activities within Leon County. The award amount is \$15,000 with an indirect cost rate of 0%. The funding period is from 10/1/20 through 9/30/21.

#### II. Commitments, Expenditures, Contracts for Service

None at this time.

#### Past Actions by the Board

#### Florida Department of Education – Test Development Center

The initial award was approved at the August 2020 Board of Trustees meeting.

#### Office of the Florida Attorney General – Victims of Crime Act (VOCA) Grant

The initial award was approved at the January 2021 Board of Trustees meeting.

#### Florida Department of Education - Rapid Credentialing

Amendment 2 was approved at the February 2021 Board of Trustees meeting.

## <u>Florida Department of Education - Strengthening Career and Technical Education for the 21st Century Act CTE, Entrepreneurship Education & Training (EET)</u>

The initial award was approved at the March 2021 Board of Trustees meeting.

## Florida Department of Education – English Literacy/Civics Education for Gadsden County The initial award was approved at the October 2020 Board of Trustees meeting.

## Florida Department of Education – English Literacy/Civics Education for Leon County The initial award was approved at the October 2020 Board of Trustees meeting.

## <u>Florida Department of Education – Adult Education and Family Literacy, Adult General</u> Education for Gadsden County

The initial award was approved at the September 2020 Board of Trustees meeting.

## <u>Florida Department of Education – Adult Education and Family Literacy, Adult General Education for Wakulla County</u>

The initial award was approved at the September 2020 Board of Trustees meeting.

#### <u>Florida Department of Education – Carl D. Perkins Postsecondary Vocational Education</u> Program

Amendment 1 was approved at the March 2021 Board of Trustees meeting.

#### **Funding/Financial Implications**

The above projects are established in Fund 2, Restricted Accounts. The total indirect anticipated from the new awards is \$22,405.00.

#### **Recommended Action**

Authorize funding for the awards and contracts as presented.



#### MEMORANDUM

**TO:** Jim Murdaugh, Ph.D.

President

FROM: Heather Mitchell

Vice President for Institutional Advancement and Executive Director of the TCC

Foundation

**SUBJECT**: TCC Foundation Update

#### **Item Description**

The following is an update of the events planned and initiatives & activities undertaken by the TCC Foundation.

#### **Overview and Background**

Attached is a report of funds raised by the TCC Foundation to date for the current fiscal year. The report includes a summary of total funds received, giving summary by designated area, number of donors and number of gifts.

The Foundation would also like to extend an invitation to DBOT members to the following events:

April 20: Jean Hurst Courtyard Naming, Hinson Admin Building, 2:00 – 2:30 p.m.

April 20: Hurst Gallery Unveiling, FPAC, 5:30 – 7:00 p.m.

April 22: Blue & Gold Society Awards Luncheon, Student Union Ballroom, 12:00 – 1:00 p.m.

April 29: TCC Retiree Luncheon, Ghazvini, 11:30 a.m. - 1:00 p.m.

May 14: Eagle Legacy Society Luncheon, Governors Club, 12:00 – 1:00 p.m.

#### Past Actions by the Board

The District Board of Trustees receives a Foundation update at every Board Meeting.

#### **Funding/ Financial Implications**

There are no Funding/Financial implications arising from this standard monthly report.

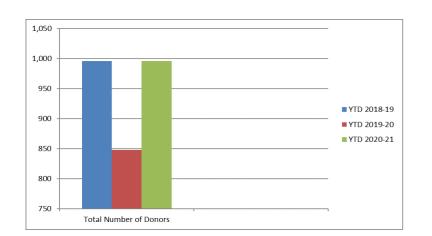
#### **Recommended Action**

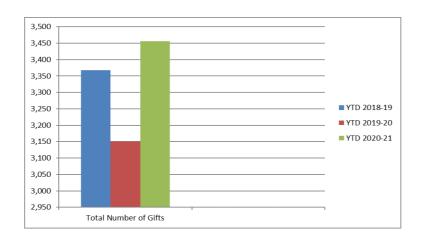
None required. Report provided for information only.

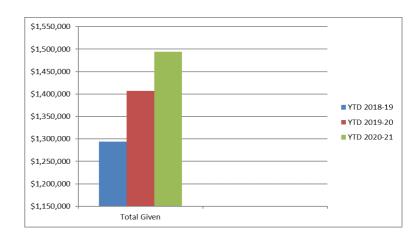
# TCC Foundation - Financial Update FY 20/21 <u>July - March</u>

		YTD 18/19	YTD 19/20	YTD 20/21
	Total Received	\$1,293,495	\$1,406,748	\$1,494,057
	Scholarship amount	\$388,587	\$544,251	\$706,438
	Program support amount	\$571,921	\$456,565	\$515,280
TCC Foundation	Facility support amount	\$192,850	\$261,849	\$106,594
	Unrestricted support amount	\$140,137	\$144,083	\$165,745
	Number of Donors	996	848	996
	Number of Gifts	3,367	3,150	3,456
	Net assets of the TCC Foundation	\$17,430,630	\$15,654,728	\$21,253,343

		YTD 18/19	YTD 19/20	YTD 20/21
	Cash	\$1,187,556	\$1,374,748	\$1,494,057
TCC Foundation	Gift in Kind	\$105,939	\$32,000	\$0
	Number of Planned Gifts Confirmed	0	4	3
	Total Raised - Pledges Received	\$267,411	\$178,161	\$291,514
	Grants Received			30 grants total \$5,380,470
	Grants Applied For			38 grants total \$17,261,980
	Pledges Expected by 6/30/2021			\$463,991



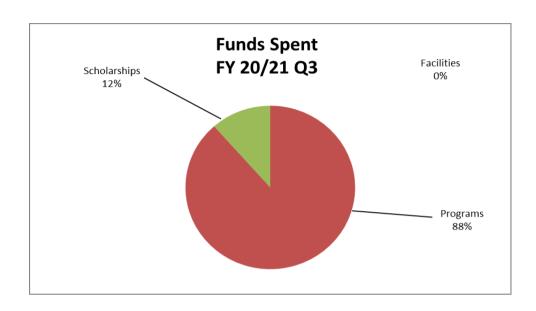




## TCC Foundation - Funds Spent FY 20/21

#### Funds Spent FY 2020-2021 Third Quarter

Amount Spent		
\$0		
\$6,728.50		
\$876.74		
\$7,605.24		





#### MEMORANDUM

**TO:** Jim Murdaugh, Ph.D.

President

**FROM:** Barbara Wills, Ph.D.

Vice President for Administrative Services and Chief Business Officer

**SUBJECT**: Construction Status Report

#### **Item Description**

This item describes the status of various construction, renovation, remodeling and site improvement projects at all TCC locations for the Board of Trustees.

#### **Overview and Background**

The attached Construction Status report details the noteworthy construction and renovation projects being undertaken to support the educational mission of the College.

#### Past Actions by the Board

None.

#### **Funding/Financial Implications**

All construction and renovation projects are funded prior to approval, with most being funded from capital improvement fees.

#### **Recommended Action**

Presented as an information item only.

#### **CONSTRUCTION STATUS REPORT - AS OF APRIL 2021**

#### **MAIN CAMPUS (SITE 1)**

TASK	% COMPLETE	DUE DATE	NOTES
Foundation Classroom Renovation – AC 212	25%	TBD	Underway
Foundation Classroom Renovation – AC 219	25%	TBD	Underway
Foundation Classroom Renovation – AC 220	25%	TBD	Underway
Foundation Classroom Renovation – AP 149	25%	TBD	Underway
Foundation Classroom Renovation – SM 119	25%	TBD	Underway
Foundation Classroom Renovation – CT 107	100%	TBD	Complete
Foundation Classroom Renovation – HSS 110	100%	TBD	Complete
Foundation Classroom Renovation – HSS 259	100%	TBD	Complete
Facilities Room Renovation – TPP 211	10%	TBD	Underway
AMTC Welding Lab	15%	TBD	Work has commenced
FPAC Dressing Rooms	100%	TBD	Complete
FPAC Roof Replacement	60%	TBD	Finishing wall panels
Sidewalk Repairs, Elimination of Trip Hazards	Continuous	On-going	Ground 1,235 Trip Hazards and Replaced 25 sections of Sidewalk
SUSTAINABILITY	% COMPLETE	DUE DATE	NOTES
Hydration Stations	Continuous	On-going	Prevented 157,648 Plastic Bottles from going to landfills
Recycled Plastic Lumber/Furniture	Continuous	On-going	Prevented 1,567,000 Plastic Bags from going to landfills

#### **GADSDEN SERVICE CENTER (SITE 2)**

TASK	% COMPLETE	DUE DATE	NOTES
None to report			

#### FLORIDA PUBLIC SAFETY INSTITUTE (SITE 3)

TASK	% COMPLETE	DUE DATE	NOTES
None to report			

#### **CENTER FOR INNOVATION (SITE 4)**

TASK	% COMPLETE	DUE DATE	NOTES		
CFI Elevator	100%	TBD	Complete		

#### **GHAZVINI CENTER FOR HEALTHCARE EDUCATION (SITE 5)**

TASK	% COMPLETE	DUE DATE	NOTES
None to report			

#### WAKULLA ENVIRONMENTAL INSTITUTE (SITE 6)

TASK	% COMPLETE	DUE DATE	NOTES
None to report			

#### FOUNDATION CLASSROOM RENOVATION SUMMARY

Renovated Classroom(s)	Cost to Date				
SM 128 - Classroom Renovations	\$	32,868.84			
SM 137 - Classroom Renovations	\$	29,119.77			
CT 107 - Classroom Renovations	\$	16,654.86			
HSS 110 - Classroom Renovations	\$	14,955.09			
HSS 259 - Classroom Renovations	\$	21,157.43			
AC 212 - Classroom Renovations	\$	6,972.00			
AC 219 - Classroom Renovations	\$	7,407.00			
AC 220 - Classroom Renovations	\$	7,971.00			
AP 149 - Classroom Renovations	\$	6,936.00			
SM 119 - Classroom Renovations	\$	6,717.90			



#### MEMORANDUM

**TO:** Jim Murdaugh, Ph.D.

President

**FROM:** Barbara Wills, Ph.D.

Vice President for Administrative Services and Chief Business Officer

**SUBJECT**: Fund Analysis - March

#### **Item Description**

This item is to provide the Board a summary of the College's operating revenues and expenses as of 3/30/2021

#### Overview and Background

As directed in the Florida Public Community College Accounting Manual, revenues from state appropriations, student tuition and fees, interest earned, and other contributions are recorded and monitored in the College's operating fund (fund 1). Expenditures for direct instruction expenses are also recorded in the operating fund.

In accordance with Florida Statutes (1011.01), the Board of Trustees must approve the College's operating fund budget each fiscal year. The College monitors the operating fund activity to ensure approved budget limits are maintained. Additionally, the Board has requested a report of all purchases over \$100,000, but less than \$325,000. The report for the month of March is attached to this item.

#### Past Actions by the Board

For information only, no Board action required.

#### **Funding/ Financial Implications**

The College continues to be in sound financial condition.

#### **Recommended Action**

For information only, no Board action required.

## Tallahassee Community College Fund Analysis Unrestricted Current Fund As of March 30, 2021

REVENUE	March Actual	Month Budget	YTD Actual	YTD Budget	Annual Budget	% of YTD Budget
Student Fees	\$ 828,301	\$ 2,053,219	\$ 22,251,256	\$ 18,478,970	\$ 24,638,626	90%
State Support	\$ 2,232,287	\$ 2,797,583	\$ 20,709,228	\$ 25,178,246	\$ 33,570,994	62%
Federal Support	\$ 712,742	\$ 40,833	\$ 1,113,373	\$ 367,500	\$ 490,000	227%
Other Revenue	\$ 155,700	\$ 210,833	\$ 2,398,100	\$ 1,897,500	\$ 2,530,000	95%
Non-Revenue Sources	\$ -	\$ 115,286	\$ -	\$ 1,037,573	\$ 1,383,431	0%
TOTAL REVENUE	\$ 3,929,029	\$ 5,217,754	\$ 46,471,958	\$ 46,959,788	\$ 62,613,051	74%
EXPENSES	March	Month	YTD	YTD	Annual	% of YTD
	Actual	Budget	Actual	Budget	Budget	Expenses
PERSONNEL COSTS						
Administrative	\$ 263,617	\$ 277,903	\$ 2,459,939	\$ 2,501,128	\$ 3,334,838	74%
Instructional	\$ 956,921	\$ 1,053,712	\$ 8,791,989	\$ 9,483,408	\$ 12,644,544	70%
Non-Instructional	\$ 1,263,061	\$ 1,467,835	\$ 11,465,823	\$ 13,210,511	\$ 17,614,014	65%
OPS	\$ 556,584	\$ 436,607	\$ 4,203,560	\$ 3,929,464	\$ 5,239,286	80%
Personnel Benefits	\$ 808,691	\$ 877,531	\$ 7,375,893	\$ 7,897,777	\$ 10,530,369	70%
TOTAL PERSONNEL COSTS	\$ 3,848,875	\$ 4,113,588	\$ 34,297,204	\$ 37,022,288	\$ 49,363,051	69%
<b>CURRENT EXPENSES</b>						
Services	\$ 247,387	\$ 339,089	\$ 2,452,796	\$ 3,051,803	\$ 4,069,070	60%
Material & Supplies	\$ 41,584	\$ 195,744	\$ 1,258,280	\$ 1,761,700	\$ 2,348,933	54%
Other Current Charges	\$ 878,687	\$ 548,500	\$ 5,776,272	\$ 4,936,498	\$ 6,581,997	88%
TOTAL CURRENT EXPENSES	\$ 1,167,658	\$ 1,083,333	\$ 9,487,349	\$ 9,750,000	\$ 13,000,000	73%
CAPITAL OUTLAY	\$ -	\$ 20,833	\$ -	\$ 187,500	\$ 250,000	0%
TOTAL EXPENSES	\$ 5,016,532	\$ 5,217,754	\$ 43,784,552	\$ 46,959,788	\$ 62,613,051	70%

#### Purchase Orders from \$100,000 to \$324,999 +

Issued in March 2021									
Purchase Order	Purchase Order Date	Supplier	Total PO Amount	Description	Approval/Exemption				
PO-013431	3/9/2021	Trane U.S. Inc.		Compressor inspection and mainenance program for Main Campus chiller.	Exempt per FAC 6A-14.0734(2)(e) - Services or commodities available only from a single or sole source.				
PO-013448	3/11/2021	The Lincoln Electric Company	193,527.00	Welding booths and fume control systems for TCC welding labs.	Ref: Guaranteed maximum price (GMP) TCC welding labs project. EDA Grant No. 04-79-07370				
PO-013457	3/16/2021	Tampa Bay Rays Baseball Ltd.		Advertising and promotional benefits with Sunburst Entertainment Group LLC dba Tampa Bay Rays Baseball Ltd.	Exempt per FAC 6A-14.0734(2)(e) - Services or commodities available only from a single or sole source.				
PO-013463	3/23/2021	Building Hope Services, LLC	7 /5 (1111111111	Support, training and technical services provided for the Florida Charter Support Unit (CSU) under the Charter Schools Program grant.	Exempt per FAC 6A-14.0734 (2) f. Professional services, including, but not limited to, artistic services, instructional services, health services, academic program reviews, lectures by individuals, attorneys, legal services, auditors, and management consultants.				
PO-013466	3/24/2021	Miami Dolphins Ltd.		Advertising and promotional benefits with Miami Dolphins Ltd.	Exempt per FAC 6A-14.0734(2)(e) - Services or commodities available only from a single or sole source.				



#### MEMORANDUM

**TO:** Jim Murdaugh, Ph.D.

President

**FROM:** Barbara Wills, Ph.D.

Vice President for Administrative Services and Chief Business Officer

SUBJECT: 2020-2021 Equity Report Update

#### **Item Description**

Tallahassee Community College submits an annual Equity Report to the state to update and provide a status of the College's Educational Equity Plan which documents efforts to comply with state and federal civil rights laws related to nondiscrimination and equal access to postsecondary education and employment.

#### Overview and Background

Each year Tallahassee Community College is required to submit an annual Equity Report Update to the Florida Department of Education. This equity report contains the status of the College's policies and procedures related to equity, and their resulting effects and outcomes. The Division of Administrative Services coordinates the completion of the annual equity report but has the support of the Division of Academic Affairs, Students Affairs, Institutional Effectiveness, and the TCC Athletics Department. This year, the Annual Equity Report was due to the State of Florida on April 30, 2021.

#### **Funding/Financial Implications**

N/A

#### Past Actions by the Board

TCC's Annual Equity Report for 2019-2020 was approved by this Board on May 18, 2020.

#### **Recommended Action**

Approve the 2020-2021 Equity Report as presented.

#### Tallahassee Community College 2020-2021 Equity Update Executive Summary

Tallahassee Community College (TCC or the College) submits an equity update report to the State of Florida each year. The 2020-2021 Annual Equity Update will be adopted by the Board of Trustees on April 19, 2021, having been signed by the Board Chair and the College's President. This report provides updates on the College's efforts to comply with Florida Statues related to nondiscrimination and equal access to postsecondary education and employment. Updates, observations and planned strategies are addressed for the following equity categories: (1) Employment Equity, (2) Student Participation, and (3) Gender Equity in Athletics. The Florida Department of Education (FLDOE) provided three years of data (2017-2018, 2018-2019 and 2019-2020) for each area. All racial/ethnic category labels reported here are those supplied by FLDOE. This summary highlights findings and strategies from the report.

#### **Employment Equity**

Following the Department of Education, Florida College System's guidance the College initiates employment goals each year for the areas of Executive/Administrative/ Managerial (EAM) Staff, Instructional Staff, and Instructional Staff with Continuing Contract utilizing the College's student population as its benchmark for employment representation.

#### Executive/Administrative/Managerial (EAM) Staff:

The College met its goals for all EAM categories by coming within ten percentage points of the student population.

#### Instructional Staff:

The College met its goals within the Full-Time Instructional Staff categories except for Total Male faculty representation. Total Male faculty representation in this category was missed by .2% of a percentage point. Recognizing that there is an increased need for male faculty, the College will pivot its recruitment focus to target male job seekers.

#### Instructional Staff with Continuing Contract:

The College met its goals within the Full-Time Instructional Staff with Continuing Contract categories except for Black Female faculty representation. Black Female faculty representation in this category was missed by .2% of a percentage point. The College will maintain its current support for Annual Contract faculty seeking to become Continuing Contract faculty. This support includes, but is not limited to, the New Faculty Seminar Program and training requirements presented through the College's Center for Professional Enrichment.

#### **Student Participation**

Three areas of "student participation" are addressed in the report: Enrollments, Completions, and Success in Targeted Programs. Findings and strategies are listed below by area:

**Enrollments** –TCC experienced declines in 2019-2020 for both overall (-2.3%) and FTIC (-1%) enrollments that have impacted our ability to meet student enrollment goals. We did see modest gains in Black FTIC Enrollment (1.1%) and Black Total Enrollment (.5%), but not within the Black **Male** students in either category. Overall, we had a -5.4% decrease in Male FTIC students for 2019-2020, which impacted meeting our intended goals.

#### Goal Highlights:

While the College met its goal to reduce the enrollment percentage gap between Black Male FTIC and Black Male Total Enrollment by 1%, it did not meet its goal to reduce the enrollment percentage gap between Black Female and Black Male Total Enrollment; this gap increased by 1.1%. Total Enrollment for Hispanic students remained flat. No disproportionate

enrollment rates were identified when the enrollments of Hispanic Males were compared to enrollment of Hispanic Females. The College will continue to focus on decreasing the gap between Black Female and Black Male Total Enrollment and increasing Hispanic Total Enrollment.

#### Methods and Strategies:

Existing methods and strategies to increase student enrollment in underrepresented areas include the following: (1) The College continues to support and a wide variety of recruitment and enrollment strategies to address our equity goals, including but not limited to our TRIO and Take Stock In Children Grants, elementary and middle school outreach in the 32304 zip code (e.g., Reading Pals at Riley Elementary, Career Discovery Program (STEM Focus) at Griffin Middle School, and increased opportunities for college success and career exploration at Godby High School through dual enrollment. (2) TCC also offered its first Summer Jump Start program in 2020. This program was an opportunity for rising juniors or seniors in high school in our tri-county area to dual enroll for the first time during the June Express session without the mandatory placement score requirement. The student completed the Super Strong inventory to develop a career pathway based on the student's strengths, interests, and values. The criteria for this program was a 3.0 GPA. The students received 6 credit hours in preselected courses via TCC LIVE. This program had a 91% pass rate, and continued for the Fall 2020 semester as well. (Summer – 93 students; Fall 219 students). (3)TCC launched The Summer Scholar Program for newly graduated seniors in our tri-county areas who planned to attend TCC as freshmen in the fall. These students received up to 6 credit hours FREE via TCC Live, synchronous learning, during our June Express semester, which began June 23 and ran through August 5th. They also received a book stipend through our TCC Bookstore for these courses. (107 students) (4) TCC continues to grow its Eagle RISE Summer Academy program. To help them achieve a successful transition to college, the summer bridge program is aimed to connect low-income, minority and first generation students with faculty, staff, and resources across TCC's campus. Selected participants receive scholarships for 6 hours of college level credit, free textbooks, and many other benefits upon continued enrollment at the college. (5) TCC has signed an enhanced memorandum of understanding with Florida A & M University to strengthen our TCC2FAMU program and increase enrollment of black students.

Due to the pandemic TCC has pivoted to offering more virtual campus tours, virtual information sessions on admissions and financial aid, and offered Zoom information sessions in local high school classrooms. We have also restructured our Admissions & Records team to have Admissions Navigators who proactively work with each applicant to the college, helping them resolve any holds and questions related to their admission to the college. We will continue to monitor our existing strategies as we move forward to determine impact on closing our equity gaps.

**Completions -** Completion is defined as the percentage of annual graduates represented by students in each racial/ethnic and gender category.

#### Goal Highlights:

**A.A. Degrees -** While the number of Black students completing A.A. degrees increased during this review period, the overall percentage of Black students completing A.A. degrees remained flat. The College's goal in this area to increase the percentage of Black students completing A.A. degrees was not met. The College did meet its goal for Male students completing A.A. degrees by increasing this completion rate by 2.5%. The College will continue to focus on Black student A.A. degree completion.

**A.S. Degrees –** The College did not meet its goal of increasing the percentage of Black Male students who complete A.S. degrees; Black Male students who completed A.S. degrees decreased by .8%. The College did not meet its goal of increasing the percentage of Black

Female students who complete A.S. degrees by 1%; however, the College made good progress as the percentage of Black Female students who completed A.S. degrees increased by .8%.

**Certificate Programs –** In response to a drop in the number of certificate programs completed by Black students, the College established a new goal to increase the number of Black students who complete Certificate Programs by 1%.

While the College has not achieved ALL completion goals, we have seen success in increasing the number of Black Male students earning A.A. degrees by .2%. The College also saw success in increasing the number of Black Female students receiving A.S. degrees and Certificate Programs by .8% and 2.3%, respectively.

The College will continue to focus its efforts on increasing the percentage of Black student completion of A.A. degrees, A.S. degrees and certificate programs as detailed in the 2020-2021 Equity Report.

#### Methods and Strategies:

(1) TCC continues to evaluate, design and refine its student experience aligned to its CARE model (Connections, Academics, Resources, and Engagement) and Guided Pathways. New students complete a career assessment prior to registering for their first semester of courses and each meta-major has a recommended course selection based on their area of interest. Working in collaboration with FSU and FAMU, academic maps have been designed specific for TCC students. Our university partners continue to offer advising services on our campus to students in the TCC2FSU and TCC2FAMU program and we are now engaged in more data sharing between the institutions to further provide support to students who wish to transfer. (2) During the 19-20 academic year, minoritized students benefited from academic and holistic support through the participation in the Black Male Achievers and Sister 2 Sister Alliance. Students engaged in small group activities, alliance meetings, as well as community service to obtain a sense of belonging. Membership highlights included: presented at the Black, Brown, and College Bound National Conference, hosted a leadership symposium, and received mentoring from faculty. One hundred and five students (105) participated and achieved an 83% fall to spring retention rate. (3) TCC continues to support student needs outside the classroom through Talon's Market, our Case Manger position, Eagle Relief Fund, and mental health services. (4) Math Champions continues to provide peer-to-peer support to students in Gateway math courses.

New strategies to help improve completion rates include the following: (1)The College has hired a team of Academic Success Coaches assigned to our first time in college students to proactively connect and nudge students throughout their first year on successful student behaviors; (2) additional resources such as Study Edge and college learning support staff have been embedded into courses. These academic support services are provided directly within the classroom offering just-in-time interaction to staff and resources; (3) all students have been assigned to a Career and Academic Adviser; and (4) the College has a renewed emphasis on CTE and short-term credentials aligned to current job market demands.

#### **Success in Targeted Programs**

The College offers several programs that are geared towards increasing participation of students in programs and courses in which students have been traditionally underrepresented, including, but not limited to, mathematics, science, computer technology, electronics, communications technology, engineering and career education, as required under §1000.05, F.S. The programs include: Florida Georgia Louis Stokes Alliance for Minority Participation (FGLSAMP), National Science Foundation (NSF) S-STEM, Sister 2 Sister, and Black Male Achievers. Each program provides strategies to increase participation for underrepresented students and is outlined in detail in the 2020-2021 Equity Report.

#### **Gender Equity in Athletics**

The College continues its commitment to provide equal opportunities to its male and female student-athletes. Eight sports are currently offered: men's and women's basketball, baseball, softball, men's and women's cross country, and men's and women's track (indoor and outdoor). Volleyball is still under consideration for addition to our athletic offerings.

The College did not meet its goal for gender equity in athletics for this review period. This was due, in part, to the COVID-19 pandemic shutting down the spring sports season. The College will participate in both a virtual recruitment event this spring, as well as a recruitment event in concert with FSU XC Invitational or FHSAA Championships. The NJCAA also recently announced women's flag football as an emerging sport.

All participants, regardless of gender, have access to comparable scholarships and like resources and facilities, in all aspects: housing, travel accommodations, coaches, support staff, and equipment and supplies. Academic support resources are also available to participants from all teams.

### **Tallahassee Community College**

# College Annual Equity Update 2020-2021

**Template for Submission** 

Deadline: April 30, 2021

#### **Submission Information**

Equity Officer: Renae Tolson Email: tolsonr@tcc.fl.edu Phone: (850) 201-6074 Date: April 30, 2021





Division of Florida Colleges 325 W. Gaines Street, Suite 1244 Tallahassee, Florida 32399-0400 FCSInfo@fldoe.org 850-245-0407





#### **Contents**

General Information and Applicable Laws for Reporting	
Part I. Description of Plan Development	3
Part II. Policies and Procedures that Prohibit Discrimination	3
Part III. College Employment Equity Accountability Plan	7
Part IV. Strategies to Overcome Underrepresentation of Students	14
Part V. Substitution Waivers for Admissions and	24
Course Substitutions for Eligible Students with Disabilities	24
Part VI. Gender Equity in Athletics	27
Part VII. Signature Page	31





#### **General Information and Applicable Laws for Reporting**

The purpose of the College Annual Equity Update is to provide updates on efforts to comply with Florida Statutes related to nondiscrimination and equal access to postsecondary education and employment in Florida College System (FCS) institutions. The following Florida Statutes (F.S.) and implementing State Board of Education rules in the Florida Administrative Code (F.A.C.) have specific requirements for the annual update.

- Section 1000.05, F.S., the "Florida Educational Equity Act"
- Section 1012.86, F.S., Florida College System institution employment equity accountability program
- Section 1006.71, F.S., Gender equity in intercollegiate athletics
- Implementing Rule 6A-10.041, F.A.C., Substitution for Requirements for Eligible Students with Disabilities at Florida Colleges and Postsecondary Career Centers
- Implementing Rules 6A-19.001 6A-19.010, F.A.C., related to educational equity

The Division of Florida Colleges (DFC) continues to provide certified data in Excel format on the areas of measurement required by statute and rule. Additionally, tables have been created and embedded in the template for setting goals and reflecting goal achievement. DFC encourages each college to devote attention to the development of effective methods and strategies for any areas of improvement identified in analyses.

Submission of the College Annual Equity Update is due to the Florida Department of Education, Division of Florida Colleges by April 30, 2021. The update should be submitted by email to <a href="FCSInfo@fldoe.org">FCSInfo@fldoe.org</a>. Colleges must submit this equity template in Word format. PDFs of the report template will not be accepted. Colleges may attach additional documents in PDF or Word format as appendices.

DFC conducts reviews of annual college equity update reports pursuant to Rule 6A-19.010, F.A.C., implementing the Florida Educational Equity Act. The goals are to provide feedback for future updates, monitor efforts by the college to increase diversity in student participation and employment and meet requirements of Florida Statutes, including, but not limited to, the Florida Educational Equity Act and sections 1000.05, 1012.86 and 1006.71, F.S.

The review includes an assessment of the college's methods and strategies established to achieve goals and timelines addressing areas of underrepresentation of minorities in its academic programs, activities and employment. The review also includes an evaluation of submitted policies and procedures for compliance with state and federal civil rights laws prohibiting discrimination on the basis of race, national origin, ethnicity, gender, marital status, age, genetic information or disability. The review may include comments or recommendations in areas where the college has achieved or exceeded its goals or in areas where there is incomplete or missing information.

For the 2020-21 report, the factors DFC will identify as part of its review will be embedded after sections of the report and DFC will use these sections to provide feedback to colleges. These will be marked "Completed by Division of Florida Colleges." Example:





#### Review of Part I: Course Substitutions (Completed by Division of Florida Colleges)

Requirement	Response	Comments	Action
Did the college submit	Select		
the Course Substitution	one.		
Report?			

#### Part I. Description of Plan Development

Did the college make any changes to the development of the college equity plan? **Make a selection: No** If yes, provide the following applicable updates.

A list of persons, by title and organizational location, involved in the development of the plan.

**Response**: Click here to enter text.

A description of the participation of any advisory groups or persons.

**Response**: Click here to enter text.

## Review of Part I: Description of Plan Development (Completed by Division of Florida Colleges)

Requirement	Response	Comments	Action
Did the college change the college	Select one.		
equity plan?			
If yes, applicable updates provided?	Select one.		

#### Part II. Policies and Procedures that Prohibit Discrimination

This section relates to processes used to ensure that certain policies and procedures are current, accurate, in compliance and available to all students, employees and applicants as required by statute.

A) Has the governing board updated the college's approved and adopted policy of nondiscrimination? **Make a selection: No** If yes, provide the following applicable updates.

Date of revision: Click here to enter text.

**Description of the revision:** Click here to enter text.

Web link(s) to document the revision: Click here to enter text.





B) Has the college updated the procedures used to notify staff, students, applicants for employment and admission, collective bargaining units and the general public of this policy? **Make a selection: No** If yes, provide updated information.

**Response:** Click here to enter text.

C) Has the college changed the person(s) designated to coordinate the college's compliance with section 1000.05, F.S.; Rule 6A-19.009-.010, F.A.C.; Title IX; Section 504; or Title II? **Make a selection: No** If yes, provide the following applicable information for each updated contact.

Name/title: Click here to enter text.

Phone number: Click here to enter text.

Address: Click here to enter text.

Email address: Click here to enter text.

Is this contact's information available in the regular notice of nondiscrimination?

Make a selection: Select one.

D) Has the college updated the grievance or complaint procedures for use by students, applicants and employees who allege discrimination? **Make a selection: Yes** If yes, provide the following applicable updates.

Date of revision: August 26, 2020

Description of the revision: Due to new Title IX requirements, the College revised Procedure 03-

01-1AP and created Procedure 03-01-2AP.

Web link(s) to document the revision: Procedure 1)

https://www.tcc.fl.edu/media/divisions/board-of-trustees-documents/college-procedures/bot-

procedures/procedures/03/03-01-1AP.pdf Procedure 2)

https://www.tcc.fl.edu/media/divisions/board-of-trustees-documents/college-procedures/bot-procedures/03/03-01-2AP.pdf

- E) Grievance procedures should address the following, at a minimum, as required under Rule 6A-19.010(h), F.A.C. Confirm if the college is meeting these requirements.
  - 1) Notifications of these procedures are placed in prominent and common information sources.

    Make a selection: Yes
  - 2) Procedure(s) are designed to encourage prompt and equitable resolution of student, employee and applicant complaints, but do not prohibit individuals from seeking redress from other available sources. **Make a selection: Yes**
  - 3) Procedures prohibit retaliation against any person filing a complaint alleging discrimination or any person alleged to have committed discrimination. **Make a selection: Yes**

If no, provide the college's plan for compliance.

**Response:** Click here to enter text.





#### F) Have there been any revisions to nondiscrimination policies or procedures pertaining to:

Title IX?	Yes
Title II?	Yes
Section 504?	Yes
Nondiscrimination policies or procedures pertaining to disability	No
services, including Rule 6A-10.041, F.A.C., that addresses course	
substitution requirements?	
Acquired Immune Deficiency Syndrome/Human	No
Immunodeficiency Virus (AIDS/HIV) Infectious Disease?	
Other policies or procedures related to civil rights or	No
nondiscrimination?	

If yes, address the following for any identified policies or procedures.

Name of the policy and/or procedure(s): Procedure 03-01-1AP - Equal Access/Equal Opportunity, Discrimination, Sexual Misconduct, and Unlawful Harassment, Procedure 03-01-2AP - Title IX Sexual Harassment, and Procedure 03-01-3AP - Student Accessibility Services (SAS) Documentation.

Date of revision: August 26, 2020

Description of the revision: Due to new Title IX requirements, the College revised Procedure 03-

01-1AP and created Procedure 03-01-2AP.

Web link(s) to document the revision: : Procedure 1)

https://www.tcc.fl.edu/media/divisions/board-of-trustees-documents/college-procedures/bot-procedures/03/03-01-1AP.pdf Procedure 2)

https://www.tcc.fl.edu/media/divisions/board-of-trustees-documents/college-procedures/bot-procedures/03/03-01-2AP.pdf and Procedure 3)

https://www.tcc.fl.edu/media/divisions/board-of-trustees-documents/college-procedures/bot-procedures/03/03-01-3AP-Student-Accessibility-Services-(SAS)-Documentation-Guidelines.pdf

## Review of Part II: Policies and Procedures that Prohibit Discrimination (Completed by Division of Florida Colleges)

Requirement	Response	Comments	Action
Have there been any updates to the	Select one.		
college's policy of nondiscrimination			
adopted by the governing board?			
If yes, applicable updates provided?	Select one.		
Have there been any updates to the	Select one.		
procedures utilized to notify staff,			
students, applicants for employment			
and admission, collective bargaining			
units and the general public of this			
policy?			
If yes, applicable updates provided?	Select one.		





Requirement	Response	Comments	Action
Have there been any updates to	Select one.		
person(s) designated to coordinate the			
college's compliance with section			
1000.05, F.S.; Rules 6A-19.009010,			
F.A.C.; Title IX; Section 504; or Title II?			
If yes, applicable updates provided?	Select one.		
Have there been any updates to the	Select one.		
college's grievance or complaint			
procedures for use by students,			
applicants and employees who allege			
discrimination?			
If yes, applicable updates provided?	Select one.		
Grievance procedures should address	-	-	-
the following at a minimum as required			
under Rule 6A-19.010(h), F.A.C.			
Notifications of these procedures	Select one.		
are placed in prominent and			
common information sources.			
Procedure(s) are designed to	Select one.		
encourage prompt and equitable			
resolution of student, employee			
and applicant complaints, but do			
not prohibit individuals from			
seeking redress from other			
available sources.			
Procedures prohibit retaliation	Select one.		
against any person filing a			
complaint alleging discrimination or			
any person alleged to have			
committed discrimination.			
If no, is a plan for compliance	Select one.		
provided?			





### Part III. College Employment Equity Accountability Plan

Section 1012.86, F.S., Florida College System institution employment equity accountability program, requires that each college include in its annual equity update a plan for increasing the representation of women and minorities in senior-level positions, full-time faculty positions and full-time faculty positions who have attained continuing contract status. The plan must include specific, measurable goals and objectives, specific strategies and timelines for accomplishing these goals and objectives and comparable national standards as provided by the Florida Department of Education.

#### A. Data, Analysis and Benchmarks

DFC provides colleges with employment data for the last three fall terms to evaluate employment trends for females and minorities in senior-level positions (also referred to as Executive/Administrative/Managerial or EAM positions), full-time instructional staff and full-time instructional staff with continuing contract status. DFC also provides colleges with student enrollment percentages by race and gender to be used as the benchmark for setting employment goals, as colleges seek to reflect their student demographics in their employment.

### College Full-Time Executive/Administrative/Managerial Staff

Informed by the EMP-EAM tab, complete the following table to analyze the college's attainment of annual goals and long-range goals for increasing the number of women and minorities in EAM positions.

	2019-20 Report Year College	EAM	EAM		EAM Goal	
	Student	Actuals	Actuals	EAM Stated	Met	
	Population	(%)	(%)	Goals (%)	(Yes	EAM Goals for
	(%)	Fall 2019	Fall 2020	Fall 2020	/No)	Fall 2021
				Within 10% of		Within 10% of
Black Female	21.2%	19.2%	20.7%	Student Population	Yes	Student Population
				Within 10% of		Within 10% of
Black Male	12.8%	7.7%	13.8%	Student Population	Yes	Student Population
				Within 10% of		Within 10% of
Hispanic Female	6.7%	3.8%	3.4%	Student Population	Yes	Student Population
				Within 10% of		Within 10% of
Hispanic Male	6.9%	3.8%	3.4%	Student Population	Yes	Student Population
Other Minorities				Within 10% of		Within 10% of
Female	3.1%	3.8%	3.4%	Student Population	Yes	Student Population
				Within 10% of		Within 10% of
Other Minorities Male	2.4%	3.8%	3.4%	Student Population	Yes	Student Population
				Within 10% of		Within 10% of
White Female	23.1%	23.1%	24.1%	Student Population	Yes	Student Population
				Within 10% of		Within 10% of
White Male	23.8%	34.6%	27.6%	Student Population	Yes	Student Population
				Within 10% of		Within 10% of
Total Female	54.0%	50.0%	51.7%	Student Population	Yes	Student Population
				Within 10% of		Within 10% of
Total Male	46.0%	50.0%	48.3%	Student Population	Yes	Student Population

Describe and evaluate strategies for addressing underrepresentation in EAM positions.





**Response:** The College met all goals within the EAM category by coming well within ten percentage points of the student population.

### College Full-Time Instructional Staff

Informed by the EMP-INSTRUCTIONAL tab, complete the following table to analyze the college's attainment of annual goals and long-range goals for increasing the number of women and minorities in full-time instructional positions.

	2019-20 Report Year College Student Population (%)	INST Actuals (%) Fall 2019	INST Actuals (%) Fall 2020	INST Stated Goals (%) Fall 2020	INST Goal Met (Yes/No)	INST Goals for Fall 2021
Black Female	21.2%	11.2%	14.2%	Within 10% of Student Population	Yes	Within 10% of Student Population
Black Male	12.8%	10.1%	7.8%	Within 10% of Student Population	Yes	Within 10% of Student Population
Hispanic Female	6.7%	3.9%	4.4%	Within 10% of Student Population	Yes	Within 10% of Student Population
Hispanic Male	6.9%	5.1%	5.4%	Within 10% of Student Population	Yes	Within 10% of Student Population
Other Minorities Female	3.1%	3.4%	3.4%	Within 10% of Student Population	Yes	Within 10% of Student Population
Other Minorities Male	2.4%	0.0%	0.5%	Within 10% of Student Population	Yes	Within 10% of Student Population
White Female	23.1%	41.0%	42.2%	Within 10% of Student Population	Yes	Within 10% of Student Population
White Male	23.8%	25.3%	22.1%	Within 10% of Student Population	Yes	Within 10% of Student Population
Total Female	54.0%	59.6%	64.2%	Within 10% of Student Population	Yes	Within 10% of Student Population
Total Male	46.0%	40.4%	35.8%	Within 10% of Student Population	No	Within 10% of Student Population

Describe and evaluate strategies for addressing underrepresentation in full-time instructional positions.

**Response:** The College met its goals within the Full-Time Instructional Staff category except for the representation of Total Male faculty when compared to the student population. Total Male faculty representation in this category was missed by .2% of a percentage point. Recognizing that there is an increased need for male faculty, the College will pivot its recruitment focus to target male job seekers. One strategy is to recruit on platforms that attract large veteran audiences.





### College Full-Time Instructional Staff with Continuing Contract

Informed by the EMP-CONTINUING CONTRACT tab, complete the following table to analyze the college's attainment of annual goals and long-range goals for increasing the number of women and minorities in full-time instructional staff with continuing contract positions.

	2019-20 Report Year College Student Population (%)	INST-CONT Actuals (%) Fall 2019	INST-CONT Actuals (%) Fall 2020	INST-CONT Stated Goals (%) Fall 2020	INST- CONT Goal Met (Yes/No)	INST-CONT Goals for Fall 2021
Black Female	21.2%	11.5%	11.0%	Within 10% of Student Population	No	Within 10% of Student Population
Black Male	12.8%	9.8%	8.5%	Within 10% of Student Population	Yes	Within 10% of Student Population
Hispanic Female	6.7%	4.1%	4.2%	Within 10% of Student Population	Yes	Within 10% of Student Population
Hispanic Male	6.9%	6.6%	6.8%	Within 10% of Student Population	Yes	Within 10% of Student Population
Other Minorities Female	3.1%	2.5%	3.4%	Within 10% of Student Population	Yes	Within 10% of Student Population
Other Minorities Male	2.4%	0.0%	0.8%	Within 10% of Student Population	Yes	Within 10% of Student Population
White Female	23.1%	40.2%	41.5%	Within 10% of Student Population	Yes	Within 10% of Student Population
White Male	23.8%	25.4%	23.7%	Within 10% of Student Population	Yes	Within 10% of Student Population
Total Female	54.0%	58.2%	60.2%	Within 10% of Student Population	Yes	Within 10% of Student Population
Total Male	46.0%	41.8%	39.7%	Within 10% of Student Population	Yes	Within 10% of Student Population

Describe and evaluate strategies for addressing underrepresentation in full-time instructional positions with continued contract.

Response: The College met all goals within the Full-Time Instructional Staff with Continuing Contract category except for the representation of Black Female faculty. Black Female faculty representation in this category was missed by .2% of a percentage point. This was due in part to the focus on and success of increasing our Black Female student population. The College's Black Female student population has increased 1.58% from 2018-2019 to present, and current strategies should result in the continued increase in student minority populations. In addition, 11 Continuing Contract faculty members retired during this reporting period, and Black Female faculty accounted for .9% of these Continuting Contract faculty retirements. Current data indicates the College is expected to gain additional Black Female faculty with Continuing Contract for the next reporting period. The College will maintain its current support for Annual Contract faculty seeking to become Continuing Contract faculty. This support includes, but is not limited to, the New Faculty Seminar Program and training requirements presented through the College's Center for Professional Enrichment.





### **New Barriers (Optional)**

Are there new barriers affecting the successful recruitment and/or retention of females and/or minorities in any employment category?

**Response:** There are no new barriers affecting the successful recruitment and/or retention of females and/or minorities in any of the employment categories.

# Review of Part III (A): Attainment of Annual Goals (Completed by Division of Florida Colleges)

Requirement	Response	Comments	Action
Does the report include an analysis and	-	-	-
assessment of annual and long-range			
goals for increasing women and			
minorities in:			
EAM positions?	Select one.		
Full-time instructional positions?	Select one.		
Full-time with continuing contract	Select one.		
instructional positions?			
Does the report identify any new	Select one.		
barriers affecting the recruitment and			
retention of females and/or minorities?			

### B. Evaluations of Employment Practices – Evaluations of Key Personnel and Presidents

1) Provide a summary of the results of the evaluation of department chairpersons, deans, provosts and vice presidents in achieving employment accountability goals. The summary should also briefly describe the remedial steps to be taken when staff evaluations yield unsatisfactory progress toward meeting intended goals.

Response: The Provost's evaluation of the Deans indicates that each Dean has supported and promoted the College's diversity initiatives. Program Chairs, along with all other faculty members, are evaluated by their Dean. Diversity initiatives have been supported by each Dean through promoting diversity among faculty screening committees, participating in and instructing screening committees, and providing equity training for Program Chairs. Deans understand and communicate to the Program Chairs the importance, and associated benefits to the College, of having a well diverse faculty. Remedial steps are taken when staff evaluations yield unsatisfactory progress toward meeting intended goals. Such steps will involve the supervisor re-evaluating past efforts to determine why the goal was not met and to develop new strategies on how to meet future goals. Developing new strategies may include modifying the College's use of the internet to identify targeted recruitment sites for qualified minority and female applicants, expanding publications and advertisements of its vacancies, and revisiting the College's competitive and non-competitive promotional opportunities. Also, it should be noted that the President has launched the Commission on Race and Equity at the College to develop specific and





actionable recommendations that will cultivate a deeper understanding of our diverse College community.

2) Provide a summary of the college's board of trustees' annual evaluation of the performance of the president in achieving the annual and long-term goals and objectives of the employment equity plan.

**Response:** "As Trustees, we continue to applaud the successes of education and management on Dr. Murdaugh's watch, despite the many financial and day-to-day handicaps that have resulted from dealing with the pandemic. Dr. Murdaugh's ability to meld his educational accomplishments with his impressive people skills continues to advance TCC to a national threshold of greatness."

3) What is the date of the president's most recent evaluation?

**Response:** May 18, 2020

## Review of Part III (B): Evaluations of Employment Practices (Completed by Division of Florida Colleges)

Requirement	Response	Comments	Action
Does the report include a summary of	Select one.		
the results of the evaluation of			
department chairpersons, deans,			
provosts and vice presidents in			
achieving employment accountability			
goals?			
Does the summary describe the	Select one.		
remedial steps to be taken when staff			
evaluations yield unsatisfactory			
progress toward meeting intended			
goals?			
Does the report include a summary of	Select one.		
the results of the annual evaluation of			
the college president in achieving the			
annual and long-term goals and			
objectives?			
Does the report include the date of the	Select one.		
most recent presidential evaluation?			

### C. Additional Requirements

The college should complete the following related to additional processes required by section 1012.86, F.S.

1) The college maintains diversity and balance in the gender and ethnic composition of the selection committee for each vacancy. **Make a selection: Yes** 





Include a brief description of guidelines used for ensuring balanced and diverse membership on selection and review committees.

**Response:** Tallahassee Community College strongly encourages the use of balanced and diverse review committees that include women and minorities. It is the responsibility of the hiring authority to ensure that the Review Team composition is in accordance with the College's equity plan. Human Resources will review hiring committees and the recommendation packet to ensure it was completed in accordance with applicable College policies and procedures. The make-up of the Review Team may encompass two or more members, excluding non-voting or ex-officio members. The President has the flexibility of altering the selection process for executive positions.

2) Briefly describe the process used to grant continuing contracts.

**Response:** Faculty members must serve at the College in a probationary status in accordance with the provisions and intent of 6A-14.0411(1)(a)(b)(c)(d) FAC for five full years in the capacity of a full-time faculty member. Continuing Contract is recommended to the Board of Trustees by the President for faculty members who have received satisfactory ratings on the evaluation of the performance of their duties and responsibilities during the probationary period.

3) Briefly describe the process used to annually apprise each eligible faculty member of progress toward attainment of continuing contract status.

Response: Full-time faculty and Deans meet to set/review goals in the fall of each year. The Deans meet with faculty members in the spring to provide an evaluation based on the goals established in the fall, including a variety of measures related to teaching and other faculty responsibilities. Each faculty member will receive an annual classroom observation (Continuing Contract faculty receive a bi-annual classroom observation unless a more frequent review is needed). The visits are conducted by the Dean/Division Director and will be followed by a conference to discuss the observations. The results of the observation and conferences may be incorporated as a part of the annual evaluation report. For Continuing Contract faculty, the conference may be a part of the annual assessment conference. During the assessment conference, the faculty member will review his/her progress toward established goals and present next year's goals to the Dean/Division Director. The discussion consists of observations based on any classroom visit, items suggested in student evaluations and other resources as appropriate.

4) Briefly describe the college's budgetary incentive plan to support and ensure the attainment of employment equity accountability goals. Include how resources will be allocated to support the implementation of strategies and the achievement of goals in a timely manner.

**Response:** The College allocates funds for advertising in national publications and web sites, with direct marketing strategies targeting specific minority groups. In addition, the College allocates travel funds to invite applicants to campus for interviews





5) Salary Information: In the following table, include the salary ranges in which new hires were employed compared to the salary ranges for employees with comparable experience and qualifications as required in section 1012.86(2)(b)(5), F.S. Add additional rows if needed.

Note: Salary information is requested only for new hires. New hire information can be found in your Fall Staff Survey IPEDS report. Race and gender information are not required; however, the college may choose to include additional information for purposes of diversity analysis.

		# of New	New Hires*	# of Existing Employee(s) with Comparable	Existing Employee*
	Job Classification	Hires*	Salary Range	Experience	Salary Range
Row 1	Faculty Hires	5	\$44,059 - \$53,462	65	\$44,059 - \$56,320
Row 2	Classified Staff	28	\$24,960 - \$34,902	143	\$24,960 - \$53,868
Row 3	Classified Saff Prof	14	\$37,281 - \$60,000	138	\$29,464 - \$79,233
Row 4	Managerial Prof	4	\$58,000 - \$80,000	34	\$51,676 - \$120,460
Row 5					
Row 6					
Row 7					_

<sup>\*</sup>IPEDS definition of New Hires: Includes full-time permanent new hires on the payroll of the institution between November 1, 2019, and October 31, 2020, either for the first time (new to the institution) or after a break in service and who are still on the payroll of the institution as November 1, 2019.

### Review of Part III(C): Additional Requirements (Completed by Division of Florida Colleges)

Requirement	Response	Comments	Action
Does the report include a brief	Select one.		
description of guidelines used for			
ensuring balanced and diverse			
membership on selection and review			
committees?			
Does the report include a description of	Select one.		
the process used to grant continuing			
contracts?			
Does the report include a description of	Select one.		
the process used to annually apprise			
each eligible faculty member of			
progress toward attainment of			
continuing contract status?			
Has the college developed a budgetary	Select one.		
incentive plan to support and ensure			





Requirement	Response	Comments	Action
attainment of the goals developed			
pursuant to section 1012.86, F.S.?			
Did the college include a summary	Select one.		
of the incentive plan?			
Did the summary include strategic	Select one.		
resource allocation?			
Does the report include a comparison	Select one.		
of the salary ranges of new hires to			
salary ranges for employees with			
comparable experience and			
qualifications?			

### Part IV. Strategies to Overcome Underrepresentation of Students

#### **Student Enrollments**

Colleges will continue to examine data trends, using the ENROLLMENT tab, in the representation of students by race, ethnicity, gender, students with limited English-language proficiency (LEP) skills and students with disabilities (DIS) (self-reported) for first-time-in-college (FTIC) and overall enrollment. Based on goals from previous equity reports, identify areas where goals (number of enrollments) set by the college last year were achieved and set goals for 2019-20 reporting year.

		FTIC		O	verall Enrollm	nents
Enrollments	2019-20 Goals	2019-20 Goals Achieved (Yes/No)	2020-21 Goals	2019-20 Goals	2019-20 Goals Achieved (Yes/No)	2020-21 Goals
Black Males	Increase the percentage of Black Male FTIC as a percentage of the total number of FTIC students	No, the gap between Black Male FTIC as a percentage of the total number of FTIC students increased by 1.3%.	Increase the percentage of Black Male FTIC as a percentage of the total number of FTIC students	Decrease the gap between Black Male FTIC and Black Male Total Enrollment by 1%	Yes, the gap between Black Male FTIC and Black Male Total Enrollment decreased by 1%.	Increase the percentage of Black Male Total Enrollment





		FTIC		0	verall Enrollm	nents
		2019-20			2019-20	
Enrollments	2019-20	Goals		2019-20	Goals	
	Goals	Achieved	2020-21	Goals	Achieved	2020-21
		(Yes/No)	Goals		(Yes/No)	Goals
Black Females	None	None	None	Decrease	No, the	Decrease the
				the gap	gap	gap between
				between	between	Black Female
				Black	Black	and Black
				Female	Female	Male Total
				and Black	and Black	Enrollment by
				Male Total	Male Total	1%
				Enrollment	Enrollment	
				by 1%	increased	
					1.1%	
Hispanic						
	None	None	None	Increase	No, the	Increase the
				the	Hispanic	Hispanic Total
				Hispanic	total	Enrollment by
				Total	enrollment	1%
				Enrollment	remained	
				by 1% over	flat	
				prior year	compared	
				Total	to prior	
				Enrollment	year	

Colleges should continue to assess, modify and/or develop new methods and strategies for accomplishing the established goals that have not been achieved based on goals set in the previous year.

The college is achieving all goals: **No** If no, provide:

An evaluation of each of the methods and strategies developed to increase student enrollments from underrepresented groups.

Response: For 2019-2020 TCC was down -1% in FTIC Enrollment and -2.3% in Total Enrollment. We did see modest gains in Black FTIC Enrollment (1.1%) and Black Total Enrollment (.5%), but not within the Black Male students in either category. Overall, we had a -5.4% decrease in Male FTIC students for 2019-2020, which impacted meeting our intended goals. Existing methods and strategies to increase student enrollment in underrepresented areas include the following: (1) The College continues to support and a wide variety of recruitment and enrollment strategies to address our equity goals, including but not limited to our TRIO and Take Stock In Children Grants, elementary and middle school outreach in the 32304 zip code (e.g., Reading Pals at Riley Elementary, Career Discovery Program (STEM Focus) at Griffin Middle School, and increased opportunities for college success and career exploration





at Godby High School through dual enrollment. (2) TCC also offered its first Summer Jump Start program in 2020. This program was an opportunity for rising junior or seniors in high school in our tri-county area to dual enroll for the first time during the June Express session without the mandatory placement score requirement. The student completed the Super Strong inventory to develop a career pathway based on the student's strengths, interests, and values. The criteria for this program was a 3.0 GPA. The students received 6 credit hours in preselected courses via TCC LIVE. This program had a 91% pass rate, and continued for the Fall 2020 semester as well. (Summer – 93 students; Fall 219 students). (3)TCC launched The Summer Scholar Program for newly graduated seniors in our tri-county areas who planned to attend TCC as freshmen in the fall. These students received up to 6 credit hours FREE via TCC Live, synchronous learning, during our June Express semester, which began June 23 and ran through August 5<sup>th</sup>. They also received a book stipend through our TCC Bookstore for these courses. (107 students) (4) TCC continues to grow its Eagle RISE Summer Academy program. To help them achieve a successful transition to college, the summer bridge program is aimed to connect low-income, minority and first generation students with faculty, staff, and resources across TCC's campus. Selected participants receive scholarships for 6 hours of college level credit, free textbooks, and many other benefits upon continued enrollment at the college. (5) TCC has signed an enhanced memorandum of understanding with Florida A & M University to strengthen our TCC2FAMU program and increase enrollment of black students.

New methods and strategies, if applicable.

**Response:** Due to the pandemic TCC has pivoted to offering more virtual campus tours, virtual information sessions on admissions and financial aid, and offered Zoom information sessions in local high school classrooms. We have also restructured our Admissions & Records team to have Admissions Navigators who proactively work with each applicant to the college helping them resolve any holds and questions related to their admission to the college. We will continue to monitor our existing strategies as we move forward to determine impact on closing our equity gaps.

#### **Student Completions**

This year's report evaluates completions of Associate in Arts (A.A.) degrees, Associate in Science/Associate in Applied Science (A.S./A.A.S.) degrees, certificates and baccalaureate degrees, as documented in the COMPLETION tab. Based on goals from previous equity reports, identify areas where goals (number of degree/certificate completions) set by the college last year were achieved and set goals for 2020-21. Certificates include: College Credit Certificates (CCC); Career Certificates (CC); Applied Technology Diplomas (ATD); Education Preparation Institution Certificates (EPI); Certificates of Professional Preparation (CPP); Apprenticeship Programs (APPR); and Advanced Technical Certificates (ATC).





	2019-20	2019-20 Goals Achieved	2020-21
A.A. Degrees	Goals	(Yes/No)	Goals
Black	Increase the percentage of Black students who complete AA degrees by 1%	No, while the number of Black students earning an AA degree increased the overall percentage of Black students who completed an AA degree compared to the total number of AA degrees awarded remained flat.	Increase the percentage of Black students who complete AA degrees by 1%
Hispanic	None		
Other Minorities	None		
White	None		
Female	None		
Male	110110	Yes, the percentage of	Increase the
. Water	Increase the	Male students who	percentage of Male
	percentage of Male	completed AA degrees	students who complete
	students who	increased by 2.5%.	AA degrees by 1%
	complete AA degrees	,	0 ,
	by 1%		
LEP	None	None	None
DIS	None	None	None
	2019-20	2019-20 Goals Achieved	2020-21
A.S./A.A.S. Degrees	Goals	(Yes/No)	Goals
A.S./A.A.S. Degrees  Black Males	Increase the percentage of Black Male students who complete AS degrees by 1%	(Yes/No)  No, the percentage of Black Male students who completed an AS degree decreased by .8%.	Goals Increase the percentage of Black Male students who complete AS degrees by 1%
	Increase the percentage of Black Male students who complete AS degrees	No, the percentage of Black Male students who completed an AS degree	Increase the percentage of Black Male students who complete AS degrees
Black Males	Increase the percentage of Black Male students who complete AS degrees by 1%  Increase the percentage of Black Female students who complete AS degrees	No, the percentage of Black Male students who completed an AS degree decreased by .8%.  No, but the percentage of Black Female students who complete AS degrees did	Increase the percentage of Black Male students who complete AS degrees by 1%  Increase the percentage of Black Female students who complete AS degrees
Black Males  Black Females	Increase the percentage of Black Male students who complete AS degrees by 1% Increase the percentage of Black Female students who complete AS degrees by 1%	No, the percentage of Black Male students who completed an AS degree decreased by .8%.  No, but the percentage of Black Female students who complete AS degrees did increase by .8%.	Increase the percentage of Black Male students who complete AS degrees by 1%  Increase the percentage of Black Female students who complete AS degrees by 1%
Black Males  Black Females  Hispanic	Increase the percentage of Black Male students who complete AS degrees by 1% Increase the percentage of Black Female students who complete AS degrees by 1% None	No, the percentage of Black Male students who completed an AS degree decreased by .8%.  No, but the percentage of Black Female students who complete AS degrees did increase by .8%.	Increase the percentage of Black Male students who complete AS degrees by 1%  Increase the percentage of Black Female students who complete AS degrees by 1%  None
Black Males  Black Females  Hispanic Other Minorities	Increase the percentage of Black Male students who complete AS degrees by 1% Increase the percentage of Black Female students who complete AS degrees by 1% None None	No, the percentage of Black Male students who completed an AS degree decreased by .8%.  No, but the percentage of Black Female students who complete AS degrees did increase by .8%.  None  None	Increase the percentage of Black Male students who complete AS degrees by 1%  Increase the percentage of Black Female students who complete AS degrees by 1%  None None
Black Males  Black Females  Hispanic Other Minorities White	Increase the percentage of Black Male students who complete AS degrees by 1% Increase the percentage of Black Female students who complete AS degrees by 1% None None	No, the percentage of Black Male students who completed an AS degree decreased by .8%.  No, but the percentage of Black Female students who complete AS degrees did increase by .8%.  None None None	Increase the percentage of Black Male students who complete AS degrees by 1%  Increase the percentage of Black Female students who complete AS degrees by 1%  None  None  None
Black Males  Black Females  Hispanic Other Minorities White Female	Increase the percentage of Black Male students who complete AS degrees by 1% Increase the percentage of Black Female students who complete AS degrees by 1% None None None None	No, the percentage of Black Male students who completed an AS degree decreased by .8%.  No, but the percentage of Black Female students who complete AS degrees did increase by .8%.  None None None None	Increase the percentage of Black Male students who complete AS degrees by 1%  Increase the percentage of Black Female students who complete AS degrees by 1%  None  None  None  None





		1	
	2019-20	2019-20 Goals Achieved	2020-21
Certificates	Goals	(Yes/No)	Goals
Black			Increase the
	None	None	percentage of Black
			students who complete
			certificates by 1%
Hispanic	None	None	
Other Minorities	None	None	
White	None	None	
Female	None	None	
Male	None	None	
LEP	None	None	
DIS	None	None	
	2019-20	2019-20 Goals Achieved	2020-21
Baccalaureate Degrees	Goals	(Yes/No)	Goals
Black	None	None	
Hispanic	None	None	
Other Minorities	None	None	
White	None	None	
Female	None	None	
Male	None	None	
LEP	None	None	
DIS	None	None	

Colleges should continue to assess, modify and/or develop new methods and strategies for accomplishing the established goals that have not been achieved based on goals set in the previous year.

The college is achieving all goals: **No** If no, provide:

An evaluation of each of the methods and strategies developed to increase student completions from underrepresented groups.

Response: (1) TCC continues to evaluate, design and refine its student experience aligned to its CARE model (Connections, Academics, Resources, and Engagement) and Guided Pathways. New students complete a career assessment prior to registering for their first semester of courses and each meta-major has a recommended course selection based on their area of interest. Working in collaboration with FSU and FAMU, academic maps have been designed specific for TCC students. Our university partners continue to offer advising services on our campus to students in the TCC2FSU and TCC2FAMU program and we are now engaged in more data sharing between the institutions to further provide support to students who wish to transfer. (2) During the 19-20 academic year, minoritized students benefited from academic and holistic





support through the participation in the Black Male Achievers and Sister 2 Sister Alliance. Students engaged in small group activities, alliance meetings, as well as community service to obtain a sense of belonging. Membership highlights included: presented at the Black, Brown, and College Bound National Conference, hosted a leadership symposium, and received mentoring from faculty. One hundred and five students (105) participated and achieved an 83% fall to spring retention rate. (3) TCC continues to support student needs outside the classroom through Talon's Market, our Case Manger position, Eagle Relief Fund, and mental health services. (4) Math Champions continues to provide peer-to-peer support to students in Gateway math courses.

New methods and strategies, if applicable.

Response: New strategies to help improve completion rates include the following: (1)The College has hired a team of Academic Success Coaches assigned to our first time in college students to proactively connect and nudge students throughout their first year on successful student behaviors; (2) additional resources such as Study Edge and college learning support staff have been embedded into courses. These academic support services are provided directly within the classroom offering just-in-time interaction to staff and resources; (3) all students have been assigned to a Career and Academic Adviser; and (4) the College has a renewed emphasis on CTE and short-term credentials aligned to current job market demands.

### **Student Success in Targeted Programs**

The college's plan for 2019-20 should have included methods and strategies to increase the participation of students in programs and courses in which students have been traditionally underrepresented, including, but not limited to, mathematics, science, computer technology, electronics, communications technology, engineering and career education, as required under section 1000.05(4), F.S. Colleges should provide any updates to methods and strategies, if applicable.

The college is providing updates: **Yes** If no, provide:

An evaluation of each of the methods and strategies developed to increase underrepresented student participation in programs and courses.

**Response:** Tallahassee Community College offers several programs that are geared towards increasing participation of students in programs and courses in which students have been traditionally underrepresented, including, but not limited to, mathematics, science, computer technology, electronics, communications technology, engineering and career education, as required under§1000.05, F.S. The programs are as follows: Florida Georgia Louis Stokes Alliance for Minority Participation (FGLSAMP), National Science Foundation (NSF) S-STEM, Sister 2 Sister, and Black Male Achievers. Each program provides strategies to increase participation for underrepresented students such as:

Strategy	Expected Outcomes	Assessment Method	Results
The College offers	Number of	Compare number of	2017-2018: 18 students
partners with local	underrepresented	underrepresented	2018-2019: 18 students





	T		1
universities and	students participating	students	2019-2020: 3 students
laboratories to	in STEM internships will	participating in	
provide internship	increase by 10%.	internships during	The College did not
opportunities for		2017-2018 to 2018-	experience an increase in
students enrolled in	Recruitment of	2019 to 2019-2020.	underrepresented
STEMrelatedcourses	qualified students for		students participating in
and disciplines.	STEM scholarship		STEM internships. The
The College will	placement will reach		number of students
engageandactively	100%.		decreased during 2019-
recruit students for			20 as most internships
full scholarships within			occur during the summer months and was
STEM disciplines			disrupted by the
(defined by National			pandemic. However, 3
Science Foundation)			students did participate
viaoutreach and			in a virtual training
engagement in the			during this period. The
community and within			Collegewillcontinueto
the campus.			explore methods to
			further increase
The College will			participation. 2020-
collaborate with STEM			2021 data will not be
faculty to serve as			available until June
mentors to students in			2021.
STEM courses and			
disciplines.			
Provide workshops for			
academic and career			
preparedness post			
graduation from TCC.			
The College offers	Number of qualified	Compare number of	2017-2018: 30 students
scholarship	awardees will increase	underrepresented	2018-2019: 35 students
opportunities for	by 10%.	students awarded	2019-2020: 47 students
underrepresented		scholarships during	
studentswhoare		2017-2018 to 2018-	The College increased the
enrolled in STEM		2019 to 2019-2020.	number of
related programs			underrepresented
(scholarships			students who were
provided through			awarded scholarships.
FGLSAMP and STEM			The College will
Star).			continue to explore
			more options to increase
The College will			the number of students.
providebetter			





marketing to incoming high school students by visiting high school senior nights; participating in the scholarship fairs; contacting students who identify as being interested in STEM.			2020-2021 data will not be available until June 2021.
The College offers STEM Centertutoring for STEM Gateway Courses.	Number of underrepresented students successfully completing STEM Gateway Courses will increase by 10%.	Compare the success rates of underrepresented students participating in tutoring provided by the STEM Center to the underrepresented students who are not participating in tutoring during 2017-2018 to 2018-2019 to 2019-2020.	2017-2018: 36 students 2018-2019: 38 students 2019-2020: 20 students  The College experienced a decrease in underrepresented students participating in STEM internships. The disruption of the pandemicshifted most tutoring to a virtual setting, where the STEM Centerwas not ready to provide this service until Fall 2020. The College will continue to explore methods to further increase participation. 2020-2021 data will not be available until June 2021.
The College offers extracurricular Workshops to increase STEM awareness: Robotics Workshop; Drone Workshop; 3D Printing Workshop; Auto-Cad Workshop. Increase marketing for the workshops as well	Number of underrepresented students participating in extracurricular workshops will increase by 10%.	Compare number of underrepresented students participating in the activities during 2017-2018 to 2018-2019 to 2019-2020.	2017-2018: 86 students 2018-2019: 88 students 2019-2020: 83 students  The College experienced a small decrease in underrepresented students participating in extracurricular workshops and STEM





	1		,
as increase the number of available workshops.			internships. The disruption of the pandemic caused for
			multiple workshops planned to be
			•
			postponed or cancelled.
			The College will
			continue to explore methods to further
			increase participation.
			2020-2021 data will not
			be available until June
The College offers	Increase the number	Compare the number of	2021. 2017-2018: 5
The College offers Career Awareness	of Career Awareness	Compare the number of workshops offered each	
Workshops for	Workshops for	year.	workshops 2018-2019: 10
underrepresented	underrepresented	year.	
students: Increase the	students.		2019-2020: 0
offerings of STEM	Stadents.		The STEM Center did not
Career Workshops and			collaborate with the
invite			CareerCenterduringthe
underrepresented			2019-2020 academic
professionals to			
discuss their career			year. However, students were
pathway.			
			encouraged to
			participate in a panel discussion with Tal Tech
			to explore STEM Career
			opportunities locally.
			The College continues
			to develop workshops. 2020-2021 data will not
			be available until June
			2021.
			2021.
The College has	An increase of success	Success rates for	The success rates of
implemented a Math	for participating	underrepresented	students participatingin
Champions initiative to	students in Math by	students participating	the Math Champions
provide peer tutoring.	5%. Increase time to	vs. control (students	initiativewas 3% points
Students will provide	completion of Math	that do not).	higher than non-
tutoring and study	sequence.		participants based on
workshops.			students enrolled in
			gatewaymathcourses
			during the 2018-2020





	academic year. 2020- 2021 data will not be available until June 2021.

# Review of Part IV: Strategies to Overcome Underrepresentation of Students (Completed by Division of Florida Colleges)

Requirement	Response	Comments	Action
Is the college achieving all its goals in	Select one.		
terms of student enrollments by race,			
gender, students with disabilities and			
students with limited English			
proficiencies?			
If no, evaluation of current	Select one.		
methods and strategies and new			
methods and strategies provided?			
Is the college achieving all its goals in	Select one.		
terms of student completions by race,			
gender, students with disabilities and			
students with limited English			
proficiencies?			
If no, evaluation of current	Select one.		
methods and strategies and new			
methods and strategies provided?			
The report should include an analysis of	Select one.		
student participation in traditionally			
underrepresented programs and			
courses, including, but not limited to,			
mathematics, science, computer			
technology, electronics,			
communications technology,			
engineering and career education. Did			
the college provide updates for its goal			
in terms of student completions across			
the aforementioned categories?	Calada		
If no, evaluation of current	Select one.		
methods and strategies and new			
methods and strategies provided?			





# Part V. Substitution Waivers for Admissions and Course Substitutions for Eligible Students with Disabilities

### **Course Substitution Report, Form CSR01**

Please list the number of students who received course substitutions as well as the required course(s), substitution(s) provided and discipline area (e.g., mathematics) by disability type beginning with the fall semester of the preceding academic year. For the courses, please include the prefix, course number and course name (e.g., ENC 1101 Composition I). Add rows if necessary. Please indicate "0" for the number of students if no substitutions were granted.

Disability Type	Number of Students	Required Course(s) (prefix, number and title)	Substituted Course(s) (prefix, number and title)	Discipline Area
Deaf/Hard of Hearing				
Visual Impairment				
Specific Learning Disability	15	MGF1106- Mathematics I for Liberal Arts     MGF1107- Mathematics II for Liberal Arts	<ul> <li>MAT 1033         <ul> <li>Intermediate</li> <li>Algebra</li> </ul> </li> <li>CGS 1060 Computer and Internet         <ul> <li>Literacy</li> </ul> </li> <li>OCE1001         <ul> <li>Introductory</li> <li>Oceanography</li> </ul> </li> <li>EME2040         <ul> <li>Introduction to</li> <li>Technology for</li> <li>Educators</li> </ul> </li> </ul>	General Education Mathematics





Disability Type	Number of Students	Required Course(s) (prefix, number and title)	Substituted Course(s) (prefix, number and title)	Discipline Area
		Two (2) Semesters of Foreign Language	<ul> <li>ANT2418         <ul> <li>Introduction to</li> <li>Cultural</li> <li>Anthropology</li> </ul> </li> <li>AML2600 African</li> <li>American Literature</li> </ul>	Foreign Language
Orthopedic Impairment				
Speech/Language Impairment				
Emotional or Behavioral Disability	2	MGF 1106     Mathematics I     for Liberal Arts     MGF 1107-     Mathematics II     for Liberal Arts	<ul> <li>CGS 1060 Computer and Internet Literacy</li> <li>OCE1001 Introductory Oceanography</li> </ul>	
Autism Spectrum Disorder				
Traumatic Brain Injury	1	Two (2) Semesters of Foreign Language	<ul> <li>ANT2418         <ul> <li>Introduction to</li> <li>Cultural</li> <li>Anthropology</li> </ul> </li> <li>AML2600 African</li> <li>American Literature</li> </ul>	Foreign Language





Disability Type	Number of Students	Required Course(s) (prefix, number and title)	Substituted Course(s) (prefix, number and title)	Discipline Area
Other Health Impairment				

How many requests for course substitutions were made and how many substitutions were granted during the preceding academic year? (Please list the number of requests per semester starting with the fall semester.) Please indicate "0" if no substitutions were requested or granted.

Semester	Number of Substitutions Requested	Number of Substitutions Granted
Fall 2019	14	9
Spring 2020	11	8
Summer 2020	3	1
Total	28	18

### Review of Part V: Course Substitutions (Completed by Division of Florida Colleges)

Requirement	Response	Comments	Action
Did the college submit	Select		
the Course Substitution	one.		
Report?			





### Part VI. Gender Equity in Athletics

The college offers athletic programs: **Yes** If no, move to the next section. If yes, complete this section.

### **Assessment of Athletic Programs**

Section 1006.71, F.S., Gender equity in intercollegiate athletics, is applicable to postsecondary institutions offering athletic programs. Florida College System institutions that offer athletic programs shall develop a gender equity plan pursuant to section 1000.05, F.S. The plan is to include consideration of equity in sports offerings, participation, availability of facilities, scholarship offerings and funds allocated for administration, recruitment, comparable coaching, publicity and promotion and other support costs. An annual assessment is required and each college president is to be evaluated on the extent to which gender equity goals have been accomplished.

For this part, provide the college's latest Equity in Athletics Disclosure Act (EADA) Survey Federal Report as an appendix.

#### **Data Assessment**

Section 1006.71, F.S., requires an assessment of major areas to evaluate the college's progress toward gender equity in athletics.

Provide updates or new information related to sports offerings; participation; availability of facilities; scholarship offerings; funds allocated for administration, recruitment, comparable coaching, publicity and promotions; or other considerations by the college to continue efforts to achieve gender equity. If the college is not in compliance with Title IX, updates must be included in the college's Corrective Action Plan of this report.

#### **Compliance with Title IX**

Using athletic participation data from the latest EADA Survey Federal Report, complete the following table to determine gender equity based on participation rates.





### Athletic Participation by Gender Compared to Student Enrollments by Gender for July 1, 2018, through June 30, 2019, and July 1, 2019, through June 30, 2020

	2018-19			2019-20			
	Males	Females	Total		Males	Females	Total
Total Number of Athletes	54	41	95	Total Number of Athletes	56	42	98
Percent of Athletes by	56.8%	43.2%	100%	Percent of Athletes by	57.1%	42.9%	100%
Gender				Gender			
Total Number of	6,619	7,497	14,116	Total Number of	6,338	7,447	13,785
Enrollments				Enrollments			
Percent of Enrollments	46.9%	53.1%	100%	Percent of Enrollments	46.0%	54.0%	100%
by Gender				by Gender			
Difference between the	9.9%	-9.9%		Difference between the	11.1%	-11.1%	
percent of athletes and				percent of athletes and			
the percent of students				the percent of students			
enrolled				enrolled			

### **Proportionality of Participation**

Based on the table, is the percentage of female athletes greater than (or at least within 5 percentage points of) the percent of female students enrolled? **2018-19**: **No 2019-20**: **No** 

Based on the participation rates of female athletes compared to female enrollments and based on the college's athletic program assessment as presented in the EADA Survey Federal Report, check at least one component below for assuring the institution is in compliance with Title IX, Gender Equity in Athletics.

$\boxtimes$	Accommodation of interests and abilities
	Substantial proportionality
$\boxtimes$	History and practice of expansion of sports

### **Corrective Action Plan**

If the program is not in compliance, complete the Corrective Action Plan below and specify or update the plan to achieve compliance. Include completion dates for each method and strategy.





Gender Equity in Athletics Component	Planned Actions to Address Deficiencies Found in Athletics	Responsible Person(s) and Contact Information	Timelines
Athletic Participation by Gender Compared to Student Enrollments	Cross country provides the best opportunity for growth in female participation.  The department corresponded via email with all athletic directors at high schools in the northern half of the state and Panhandle, expressing a need for female participants. A digital recruiting brochure was created to accompany recruiting efforts.  A Cross Country Visit Day to TCC was scheduled and promoted to schools attending the FHSAA Cross Country Championships. However, due to a November tropical storm the event schedule was altered which impacted team travel to Tallahassee and prohibited us from hosting the event.  A virtual event is being planned for Spring 2021, and an on-campus event will be planned for Fall 2021, provided the cross country championships run on time.  As the NJCAA sanctions additional sports, such as flag football, we will continue to research the feasibility of adding opportunities for female participants.  It should also be noted that due to the COVID-19 pandemic which shut down the spring sports season, there were additional women's track participants who were not able to participate and be counted.	Rob Chaney chaneyr@tcc.fl.edu 850-201-6085	Spring 2021 – virtual recruitment event is scheduled for April 2021.  Fall 2021 – will hold recruitment event in concert with FSU XC Invitational and/or FHSAA Championships.





Review of Part VI: Gender Equity in Athletics (Completed by Division of Florida Colleges)

Requirement	Response	Comments	Action
Does the report include the Equity in Athletic Disclosure Act (EADA) Survey Federal Report for 2020?	Select one.		
Does the equity report reflect updates or new information related to: sports offerings; participation, availability of facilities; scholarship offerings; funds allocated for administration, recruitment, comparable coaching, publicity and promotions, or other considerations by the college to continue efforts to achieve gender equity?	Select one.		
Is the percentage of female athletes greater than (or at least within five percentage points of) the percent of female students enrolled?	Select one.		
Does the report include any of the following to ensure compliance with Title IX?	Select one.		
Accommodation of interests and abilities	Select one.		
Substantial proportionality	Select one.		
History and practice of expansion of sports	Select one.		
If there were any disparities in sections A or B, or if the percentage of female participants was not substantially proportionate to the percentage of female enrollments, did the college submit a corrective action plan?	Select one.		

### Part VII. Signature Page

# FLORIDA EDUCATIONAL EQUITY ACT 2020-21 Annual EQUITY UPDATE REPORT Signature Page

### Tallahassee Community College

The college ensures that section 1000.05, F.S., section 1006.71, F.S., and section 1012.86, F.S., and implementing Rules 6A-6A-10.041 and 6A-19.001-.010, F.A.C., referenced in this report, are properly implemented and that this institution prohibits discrimination against students, applicants for admission, employees or applicants for employment on the basis of race, color, ethnicity, national origin, gender, pregnancy, disability, age or marital status.

The college has developed policies and procedures for providing reasonable substitutions for admission, graduation, study program admission and upper-division entry for eligible students with disabilities as required by section 1007.264 and section 1007.465, F.S., and for implementing Section 504 of the Rehabilitation Act of 1973.

The institution is in compliance with the identified components of the athletic programs, as required by Title IX, the Florida Educational Equity Act, section 1006.71, F.S., Gender equity in intercollegiate athletics and, where not compliant, the college has implemented a corrective action plan. (Applicable for institutions with athletic programs.)

The college actively implements and monitors the Employment Equity Accountability Plan and certifies compliance with all statutory requirements of section 1012.86, F.S.

Renae Tolson, Equity Officer	Date
Jim Murdaugh, Ph.D., President	Date
Frank Messersmith, Chair, College Board Of Trustees	Date





This concludes the 2020-21 Annual Equity Update Report, which must be submitted, as a Word document, to <a href="FCSInfo@fldoe.org">FCSInfo@fldoe.org</a> by April 30, 2021. Colleges may attach additional files (PDF or Word) as appendices.





# Appendix 1

# 2020 EADA Survey

nstitutio	n: Tallahassee Com	munity College (137759)	User ID: Laura
Scree	ening Quest	ions	
		ons carefully as your responses will determine which subsequent data te for your institution.	
1. How	will you report O	perating (Game-day) Expenses?	
•	By Team O	Per Participant	
2. Sele	ct the type of var	sity sports teams at your institution.	
<b>~</b>	Men's Teams		
$\checkmark$	Women's Teams		
	Coed Teams		
3. Do a	ny of your teams	have assistant coaches?	
•	Yes		
	Men's Teams	3	
	Women's Teams		
	☐ Coed Teams		
$\circ$	No		

If you save the data on this screen, then return to the screen to make changes, note the following:

- 1) If you select an additional type of team remember to include associated data for that type of team on subsequent screens;
- 2) If you delete a type of team but have already entered associated data on other screens, all associated data for that type of team will be deleted from subsequent screens. However, because the survey system has to recalculate the totals, you must re-save every screen.

### Sports Selection - Men's and Women's Teams

Select the varsity sports teams at your institution.

Sport	Men's	Women's	Sport	Men's	Women's
Archery			Badminton		
Baseball	<b>✓</b>		Basketball	<b>✓</b>	$\checkmark$
Beach Volleyball			Bowling		
Cross Country			Diving		
Equestrian			Fencing		
Field Hockey			Football		
Golf			Gymnastics		
Ice Hockey			Lacrosse		
Rifle			Rodeo		
Rowing			Sailing		
Skiing			Soccer		
Softball		<b>~</b>	Squash		
Swimming			Swimming and Diving (combined)		
Synchronized Swimming			Table Tennis		
Team Handball			Tennis		
Track and Field (Indoor)			Track and Field (Outdoor)		
Track and Field and Cross Country (combined)	<b>✓</b>	<b>✓</b>	Volleyball		
Water Polo			Weight Lifting		

Wrestling			Other Sports (Specify sports in the caveat box.)*			
	bsite (public	site). If you	e and does not appo want information to creen.			
	ase specify in	-	ur other sports are l box that these are c	-	ms	

If you save the data on this screen, then return to the screen to make changes, note the following:

- 1) If you select an additional team remember to include associated data for that sport on subsequent screens;
- 2) If you delete a sport but have already entered associated data on other screens, all associated data for that sport will be deleted from subsequent screens. However, because the survey system has to recalculate the totals, you must re-save every screen.

### Athletics Participation - Men's and Women's Teams

Enter the number of participants as of the day of the first scheduled contest.

Varsity Teams	Men's Teams	Women's Teams
Baseball	26	
Basketball	13	11
Softball		16
Track and Field and Cross Country (combined)	17	15
Track and Field (Indoor)	0	0
Track and Field (Outdoor)	10	9
Cross Country	7	6
Total Participants Men's and Women's Teams	56	42
Unduplicated Count of Participants (This is a head count. If an individual participates on more than one team, count that individual only once on this line.)	53	38

### **CAVEAT**

(For each men's or women's team that includes opposite sex participants, specify the number of male and the number of female students on that team in this caveat box. This does not apply for coed teams. Additionally, provide any other clarifying information here.)

Three male and three females who participated in cross country also participated in track and field (outdoor). One female who participated in basketball also participated in track and field (outdoor).

If you save the data on this screen, then return to the screen to make changes, please note you must re-save every screen because the survey system has to recalculate the totals.

### **Head Coaches - Men's Teams**

For each men's team, indicate whether the head coach is male or female, was assigned to the team on a full-time or part-time basis, and whether the coach was employed by the institution on a full-time basis or on a part-time or volunteer basis, by entering a 1 in the appropriate field.

The Swimming and Diving (combined) fields allow up to 2 head coaches. The Track and Field and Cross Country (combined) fields allow up to 3.

### **Male Head Coaches**

### **Female Head Coaches**

Varsity Teams	Assigned Assigned Part- Assigned Assigned Part- to Team to Team Time to Team to Team Time on a on a Full- Institution on a on a Full- Institution Total Full- Part- Time Employee Full- Part- Time Employee Head Time Time Institution or Time Time Institution or Coaches Basis Basis Employee Volunteer Basis Basis Employee Volunteer
Baseball	
Basketball	
Track and Field and Cross Country (combined)	
Coaching Position Totals	2 1 2 1 0 0 0 0 3

### CAVEAT

The same individual is the head coach for both cross country and track and field.

### **Head Coaches - Women's Teams**

For each women's team, indicate whether the head coach is male or female, was assigned to the team on a full-time or part-time basis, and whether the coach was employed by the institution on a full-time basis or on a part-time or volunteer basis, by entering a 1 in the appropriate field.

The Swimming and Diving (combined) fields allow up to 2 head coaches. The Track and Field and Cross Country (combined) fields allow up to 3.

### **Male Head Coaches**

### **Female Head Coaches**

Varsity Teams	Assigned Assigned Part- Assigned Assigned Part- to Team to Team Time to Team Time on a on a Full- Institution on a on a Full- Institution Total Full- Part- Time Employee Full- Part- Time Employee Head Time Time Institution or Time Time Institution or Coaches Basis Basis EmployeeVolunteer Basis Basis EmployeeVolunteer
Basketball	
Softball	
Track and Field and Cross Country (combined)	
Coaching Position Totals	

### CAVEAT

The same individual is the head coach for both cross country and track and field.

### Head Coaches' Salaries - Men's and Women's Teams

Enter only salaries and bonuses that your institution pays head coaches as compensation for coaching. Do not include benefits on this screen.

Do not include volunteer coaches in calculating the average salary and the Full-Time Equivalent (FTE) Total.

For help calculating the FTE total click on the Instructions link on this screen.

	Men's Teams	Women's Teams	
Average Annual Institutional Salary per Head Coaching Position (for coaching duties only)	37,892	35,502	
Number of Head Coaching Positions Used to Calculate the Average	3	3	
Number of Volunteer Head Coaching Positions (Do not include these coaches in your salary or FTE calculations.)	0	0	
Average Annual Institutional Salary per Full-time equivalent (FTE)	53,621	50,239	
Sum of Full-Time Equivalent (FTE) Positions Used to Calculate the Average	2.12	2.12	
CAVEAT			

**Female Assistant Coaches** 

## **Assistant Coaches - Men's Teams**

**Male Assistant Coaches** 

For each men's team, indicate whether the assistant coach is male or female, was assigned to the team on a full-time or part-time basis, and whether the coach was employed by the institution on a full-time basis or on a part-time or volunteer basis, by entering a 1 in the appropriate field.

Varsity Teams	Assigned Assigned Part- Assigned Assigned Part- to Team to Team Time to Team to Team Time on a on a Full- Institution on a on a Full- Institution T Full- Part- Time Employee Full- Part- Time Employee Assist Time Time Institution or Time Time Institution or Coac Basis Basis Employee Volunteer Basis Basis Employee Volunteer	
Baseball	0 4 0 4	4
Basketball	0 3 0 3	3
Track and Field and Cross Country (combined)		1
Coaching Position Totals		8
CAVEAT		

**Female Assistant Coaches** 

## **Assistant Coaches - Women's Teams**

**Male Assistant Coaches** 

For each women's team, indicate whether the assistant coach is male or female, was assigned to the team on a full-time or part-time basis, and whether the coach was employed by the institution on a full-time basis or on a part-time or volunteer basis, by entering a 1 in the appropriate field.

Varsity Teams	Assigned Assigned Part- Assigned Assigned Part- to Team to Team Time to Team to Team Time on a on a Full- Institution on a on a Full- Institution Tota Full- Part- Time Employee Full- Part- Time Employee Assistant Time Time Institution or Time Time Institution or Coaches Basis Basis EmployeeVolunteer Basis Basis EmployeeVolunteer	t
Basketball		
Softball		
Track and Field and Cross Country (combined)		
Coaching Position Totals		
CAVEAT		

## Assistant Coaches' Salaries - Men's and Women's Teams

Enter only salaries and bonuses that your institution pays assistant coaches as compensation for coaching. Do not include benefits on this screen.

Do not include volunteer coaches in calculating the average salary and the Full-Time Equivalent (FTE) Total.

For help calculating the FTE total click on the Instructions link on this screen.

Men's Teams	Women's Teams	
8,667	9,200	
6	5	
2	0	
25,122	24,599	
2.07	1.87	
	8,667 6 2 25,122	Teams  8,667 9,200  6 5  2 0  25,122 24,599

# Athletically Related Student Aid - Men's and Women's Teams

Athletically related student aid is any scholarship, grant, or other form of financial assistance, offered by an institution, the terms of which require the recipient to participate in a program of intercollegiate athletics at the institution. Other student aid, of which a student-athlete simply happens to be the recipient, is not athletically related student aid. If you do not have any aid to report, enter a 0.

	Men's Teams	Women's Teams	Total	
Amount of Aid	542,147	476,899	1,019,046	
Ratio (percent)	53	47	100%	
CAVEAT				

2020 EADA Survey

## Recruiting Expenses - Men's and Women's Teams

Recruiting expenses are all expenses an institution incurs attributable to recruiting activities. This includes, but is not limited to, expenses for lodging, meals, telephone use, and transportation (including vehicles used for recruiting purposes) for both recruits and personnel engaged in recruiting, and other expenses for official and unofficial visits, and all other expenses related to recruiting. If you do not have any recruiting expenses to report, enter a 0.

	Men's Teams	Women's Teams	Total
Total	2,130	1,850	3,980
CAVEAT			

# Operating (Game-Day) Expenses - Men's and Women's Teams by Team

Operating expenses are all expenses an institution incurs attributable to home, away, and neutral-site intercollegiate athletic contests (commonly known as "game-day expenses"), for (A) Lodging, meals, transportation, uniforms, and equipment for coaches, team members, support staff (including, but not limited to team managers and trainers), and others; and (B) Officials.

For a sport with a men's team and a women's team that have a combined budget, click here for special instructions. Report actual numbers, not budgeted or estimated numbers. Please do not round beyond the next dollar.

#### Men's Teams Women's Teams By Team By Team **Varsity Participants** Operating **Participants** Operating Total **Teams Expenses** Expenses **Operating** per per **Expenses Participant Participant** Basketball 13 11 7,077 92,001 3,319 36,507 128,508 Baseball 26 46,885 1,803 46,885 Softball 16 2,190 35,042 35,042 Track and 17 740 12,580 15 740 11,100 23,680 Field and Cross Country (combined) **Total** 56 151,466 42 82,649 234,115 Operating **Expenses** Men's and Women's **Teams CAVEAT** Men's basketball, men's and women's cross country/track includes postseason travel.

2/9/2021 2020 EADA Survey

Note: This screen is for game-day expenses only.

## **Total Expenses - Men's and Women's Teams**

Enter all expenses attributable to intercollegiate athletic activities. This includes appearance guarantees and options, athletically related student aid, contract services, equipment, fundraising activities, operating expenses, promotional activities, recruiting expenses, salaries and benefits, supplies, travel, and any other expenses attributable to intercollegiate athletic activities.

Report actual numbers, not budgeted or estimated numbers. Please do not round beyond the next dollar.

Varsity Teams	Men's Teams	Women's Teams	Total
Basketball	524,038	369,760	893,798
Baseball	387,281		387,281
Softball		384,234	384,234
Track and Field and Cross Country (combined)	18,580	17,432	36,012
Total Expenses of all Sports, Except Football and Basketball, Combined	405,861	401,666	807,527
Total Expenses Men's and Women's Teams	929,899	771,426	1,701,325
Not Allocated by Gender/Sport (Expenses not attributable to a particular sport or sports)			239,018
Grand Total Expenses			1,940,343
CAVEAT			

## Total Revenues - Men's and Women's Teams

Your total revenues must cover your total expenses.

Enter all revenues attributable to intercollegiate athletic activities. This includes revenues from appearance guarantees and options, an athletic conference, tournament or bowl games, concessions, contributions from alumni and others, institutional support, program advertising and sales, radio and television, royalties, signage and other sponsorships, sport camps, state or other government support, student activity fees, ticket and luxury box sales, and any other revenues attributable to intercollegiate athletic activities.

Report actual numbers, not budgeted or estimated numbers. Please do not round beyond the next dollar.

Men's Teams	Women's Teams	Total
524,038	369,760	893,798
387,281		387,281
	384,234	384,234
18,580	17,432	36,012
405,861	401,666	807,527
929,899	771,426	1,701,325
		239,018
		1,940,343
	524,038 387,281 18,580 405,861	524,038     369,760       387,281     384,234       18,580     17,432       405,861     401,666

# Summary - Men's and Women's Teams

Your Grand Total Revenues must be equal to or greater than your Grand Total Expenses or you will not be able to lock your survey.

		Men's Teams	Women's Teams	Total	
1	Total of Head Coaches' Salaries	113,676	106,506	220,182	
2	Total of Assistant Coaches' Salaries	52,002	46,000	98,002	
3	Total Salaries (Lines 1+2)	165,678	152,506	318,184	
4	Athletically Related Student Aid	542,147	476,899	1,019,046	
5	Recruiting Expenses	2,130	1,850	3,980	
6	Operating (Game-Day) Expenses	151,466	82,649	234,115	
7	Summary of Subset Expenses (Lines 3+4+5+6)	861,421	713,904	1,575,325	
8	<u>Total Expenses for Teams</u>	929,899	771,426	1,701,325	
9	Total Expenses for Teams Minus Subset  Expenses (Line 8 – Line 7)	68,478	57,522	126,000	
10	Not Allocated Expenses			239,018	
11	Grand Total Expenses (Lines 8+10)			1,940,343	
12	<u>Total Revenues for Teams</u>	929,899	771,426	1,701,325	
13	Not Allocated Revenues			239,018	
14	Grand Total Revenues (Lines 12+13)			1,940,343	

2/9/2021 2020 EADA Survey

15	Total Revenues for Teams minus Total	0	0	0
	Expenses for Teams (Line 12-Line 8)			
16	Grand Total Revenues Minus Grand Total Expenses (Line	e 14- Line 11 <u>)</u>		0

To return to a data entry screen, click on the link in the Navigation Menu. To proceed to the Supplemental Information screen, click on the link in the Navigation Menu or click on the "Next" button on this screen.

## **Supplemental Information (optional)**

This screen may be used to help the reader better understand the data you have provided, or to help a prospective student-athlete make an informed choice of an athletics program.

This information will be viewable on the EADA public website. Please do not include the names of individuals or write messages to the help desk.

To explain specific data entered on a previous screen, please use the caveat box on that screen.